

## PAPER NAME

MAR 24 2 - PRIYO S, EDI S - THE INFLUE NCE OF WORK \_. ON THE PERFORMANC E.pdf

## AUTHOR

PRIYO SUDIBYO EDI SUGIARTO

WORD COUNT

5717 Words

PAGE COUNT

11 Pages

SUBMISSION DATE

31368 Characters

CHARACTER COUNT

FILE SIZE

531.2KB

**REPORT DATE** 

Aug 20, 2024 12:42 PM GMT+7

• 19% Overall Similarity

The combined total of all matches, including overlapping sources, for each database.

• 13% Internet database

• 5% Publications database

Aug 20, 2024 12:43 PM GMT+7

• 16% Submitted Works database

# Excluded from Similarity Report

- Crossref database
- Bibliographic material
- Manually excluded sources

- Crossref Posted Content database
- Abstract



www.ijprems.com

editor@ijprems.com

## INTERNATIONAL JOURNAL OF PROGRESSIVE RESEARCH IN ENGINEERING MANAGEMENT AND SCIENCE (IJPREMS)

e-ISSN : 2583-1062

Vol. 04, Issue 03, March 2024, pp: 942-952

Impact Factor: 5.725

THE INFLUENCE OF WORK ENVIRONMENT, WORK DISCIPLINE AND COOPERATION ON THE PERFORMANCE OF DISNAKER EMPLOYEES, PM-PTSP MALANG CITY-INDONESIA

Priyo Sudibyo<sup>1</sup>, Edi Sugiarto<sup>2</sup>

<sup>1</sup>Lecturer at Management Undergraduate Study Program, Faculty of Economics and Business, University of Merdeka Malang, Indonesia.

<sup>2</sup>Lecturee at Accounting Undergraduate Study <sup>2</sup>rogram, Faculty of Economics and Business, University of Merdeka Malang, Indonesia.

DOI: https://www.doi.org/10.58257/IJPREMS33037

## ABSTRACT

The Department of Manpower, Investment and One Stop Integrated Services (DISNAKER, PM-PTSP) needs employees who can provide excellent service for all types of services. Among them are the work environment, work discipline and cooperation. The main problem in this research is whether the process of work environment, work discipline and cooperation influences employee performance at DISNAKER, PM-PTSP Malang City. The aim of this research is to determine the influence of the work environment, work discipline and cooperation on the performance of DISNAKER, PM-PTSP Malang City employees. The data obtained in this research is primary data by distributing questionnaires to respondents. The population in this research is 55 employees of DISNAKER, PM-PTSP Malang City. Data were analyzed using t test calculations. The work environment has a significance level of 0.030 which is <0.05, indicating that H0 is rejected where the work environment has a significant influence on employee performance at DISNAKER, PMPTSP Malang City. Work discipline has a significance level of 0.034, where the result is <0.05, this shows that H0 is rejected where work discipline has a significant influence on employee performance at DISNAKER, PM-PTSP Malang City. Cooperation has a significance level of 0.004 which is <0.05, this indicates that H0 is rejected where cooperation has a significant influence on employee performance at DISNAKER, PM-PTSP Malang City. Work environment, Work Discipline and Cooperation have a significant effect on employee performance at DISNAKER, PM-PTSP Malang City. In the process of collecting data, the information provided by respondents through questionnaires sometimes does not show the respondents' true opinions, however, from this research, suggestions can be taken to the parties studied to maintain the level of service quality.

Keywords: Work Environment, Work Discipline, Cooperation, Performance, Disnaker Employees.

## 1. INTRODUCTION

In this era of globalization, human resources are a very important factor. Hanafi (2018), Therefore, Human Resources are resources that must be improved effectively and efficiently for optimal performance. To achieve optimal performance, agencies must create conditions that enable this. Good employees naturally know how to optimally utilize existing opportunities to achieve effectiveness and efficiency at work. Staff who function optimally are expected to be able to influence the agency well so that it can achieve the stated goals.

Reviews related to human resources of course include employee performance. According to Wirawan (2018), performance is an activity carried out by employees when carrying out work assigned by the agency. According to Armstrong, (2017), performance is the result of work that has a strong relationship with the organization's strategic goals, customer satisfaction and economic promotion. It is hoped that the agency's desired goals can be achieved with good and optimal employee performance. On the other hand, it is difficult for an agency to achieve its goals when its employees do not get good results, so they cannot do their work well. (Yudiningsih, 2016).

Performance has a broader meaning than just expressing it as the result of work, but rather becomes an ongoing work process. Performance is about work and the results achieved in work. Terformance is a work result that has a strong relationship with the organization's strategic goals, customer satisfaction and financial contribution. (Armstrong, 2015). Employee performance is always related to several factors that influence it. Knowing the factors that influence performance makes it easier for leaders to identify what makes employees perform optimally. Factors that influence an employee's performance according to Mahmudi, (2010), <sup>50</sup>/<sub>52</sub> erformance is a multidimensional construct that includes many factors that influence it, including: personal factors, readership factors, team factors, system factors, contextual factors and other factors. This research examines the influence of the work environment, work discipline and cooperation as important factors for both long-established and established agencies. A good work environment makes employees comfortable at work, this comfort has an effect on improving employee work results (Novyanti, 2015).



## www.ijprems.com

## Vol. 04, Issue 03, March 2024, pp: 942-952

2583-1062 Impact Factor: 5.725

e-ISSN:

editor@ijprems.com

The work environment in an agency is very important for management. Therefore, a conducive work environment provides a sense of security and comfort. Employees can achieve maximum results if they have high achievement motivation. This form of achievement must be embedded in oneself and the work environment. A good working atmosphere defines success in achieving common goals. On the other hand, if the work environment is not good, motivation will also weaken morale and ultimately reduce employee performance. Apart from work environment issues, work discipline is also very important, especially if it encourages employees to be disciplined both as individuals and when working in groups. Apart from that, discipline also functions to train employees to follow and enjoy existing rules, procedures and practices to achieve good performance. Good discipline describes a person's responsibility for the tasks given by their superiors. Can increase work morale and create a perfect company. Maintaining and improving good discipline is quite difficult because many factors can influence it. Work discipline is an employee's awareness and willingness to comply with all organizational regulations and applicable standards. Thus, work discipline is a tool that leaders use to communicate with their employees so that they are willing to correct their behavior according to the rules that have been set. Discipline is followed in the organization. This means that without good work discipline from employees, it will be difficult for the organization to realize its goals. Therefore, discipline is the key to an organization's success in achieving its goals (Sinambela, 2017).

Cooperation, relatively small groups working on well-defined tasks, challenging tasks are most effectively achieved by groups working together rather than individuals working alone and success is achieved after working environmental conditions and work discipline. Agency goals cannot be separated from cooperation (West, 2014). The definition of teamwork means that cooperation a group of people working together to achieve a common goal, and this goal is easier to achieve if they work in a group than if they work alone. Cooperation facilitates communication between employees and leaders. So the most important thing is that cooperation facilitates decision making by employees or leaders. Positive synergy will emerge by itself if cooperation is carried out and coordinated well.

The Department of Manpower, Investment and One-Stop Integrated Services (DISNAKEP, PM-PTSP) is an agency that is engaged in carrying out government affairs in the field of Manpower, Investment, and Acensing and non-licensing services in an integrated One-Stop manner in accordance with the delegated authority. The basis for establishing and One Stop Investment and Integrated Services Service (DPMPTSP) is Malang City Regional Regulation Number 7 of 2016.

Based on the description above, the Department of Manpower, Investment and One Stop Integrated Services (DISNAKER, PM-PTSP) needs employees who can provide excellent service for all types of services. Of course, agencies must implement various important things so that their employees' work performance is better and more excellent. Among them are the work environment, work discipline and cooperation. Apart from that, in the era of rapidly developing digital or online industries, something related to services is really needed. Therefore, employee performance must be seen and improved. With employee performance getting better and better, it will have a positive impact on better service. With the background of the problems above, the author is interested in researching the title. The Influence of the Work Environment, Discipline and Cooperation on the Performance of ASN Employees at the Manpower Office, PM-PTSP Malang City 2023.

## 2. METHODOLOGY

This quantitative research has independent variables. First is <sup>67</sup>Work environment (X1) with indicators of Work atmosphere, Relationships with coworkers, Relationship Between Subordinates and Leaders, and also Availability of work facilities. Next independent variable is Work Discipline (X2). There are several indicators of work discipline: Attendance, Execution of work orders, Compliance with labor standards, High level of vigilance, and ethics at work. Last independent variable is Cooperation (X3), whose indicators are Willingness to work together (cooperativeness), conveying positive expectations, respecting other people's opinions, and providing encouragement. The dependent variable in this research is Employee Performance (Y). This variable has indicators: Sense of responsibility, reliability in doing work (staff can be trusted), ability to take initiative, quality of work, and finally cooperation.

## 2.1 Research Scope

The scope of this research is directly related to human resource management. The unifying object (unit) of this research is the individual, namely the employee of DISNAKER PM-PTSP Malang City.

## 2.2 Research Site

This research was conducted at the Department of Manpower, Investment and One Stop Integrated Services, Malang City, Jalan Mayjen Sungkono No. 2, Arjowinangun, Kedungkandang District, Malang City.



www.jprems.com Vol. 04, Issu	e 03, March 2024, pp: 942-952 Factor:
www.ijprems.com Vol. 04, Issu	e 03, March 2024, pp: 942-952 Factor:

## 2.2 Population

The population of this study was only 55 employees at the Department of Manpower, Investment and One-Stop Integrated Services in Malang City,

## 2.2 Sampling technique

These are Manpower Office employees, PM-PTSP employs 55 workers. Because there are so many parts of the office, the entire population as a sample is 55 employees. The sampling technique uses a census.

## 光 Data collection technique

This research data collection technique uses a questionnaire.,

## 3. TECHNIQUE OF DATA ANALYSIS

Sugiyono (2017), shows how accurate the data that appears on the objects and data collected by researchers is. With the validity test, the measuring instrument used (questionnaire) is used to measure whether the data obtained after the research is valid or not. The criteria set to measure whether something is valid or not is that the calculated r is greater than the r-table at a significance rate of 5% or 0.05. If the count is greater than the r-table then the measuring instrument does not meet the valid criteria (Ghozali, 2011). According to Sugiyono (2018), reliability testing is the degree of coherence and stability of data or findings. Data that is not reliable cannot be processed further because it gives rise to ordinary conclusions. A measuring instrument is considered reliable if the measurement results are consistent over time. The reliability test is carried out after a validity test is carried out and the test is in the form of a valid statement or question. Cronbach's alpha ranged from 0.50 to 0.60. In this study the researcher chose a reliability coefficient of 0.60. Using linear regression analysis, the influence of the work environment (X1), work discipline (X2) and cooperation (X3) on employee performance (Y) is often studied. To determine the accuracy of the model, according to Ghozali (2018), several classical assumptions must be tested, namely the normality test, multicollinearity test, heteroscedasticity test and autocorrelation test.

Normality test to check whether the regression model in this study has normally distributed residuals or not. Scattered data is usually an indicator of a good regression model, the non-parametric Kolmogorov-Smirnov (K-S) statistical test included in the SPSS program can be used to identify whether the residuals are normally distributed or not. A data distribution can be considered normal if the value is > 0.05 (Ghozali, 2018). Whether it is normally distributed or not can also be done in a more reliable way, namely by looking at the normal probability plot. A good regression model usually has sparse data, that is, observing and seeing the distribution of data (points) on the diagonal axis of the graph. Ghozali (2017) stated that the purpose of the multicollinearity test is to test whether there is a high or perfect correlation between independent variables in a regression model. A good regression model is one where there is no correlation between independent variables and there are no symptoms of multicollinearity. We can determine the presence of symptoms of multicollinearity y looking at the size of the VIF (variance inflation factor) value and also by looking at the tolerance value, which can measure variations in a selected variable that cannot be explained by other independent variables. The value used to show symptoms of multicollinearity is VIF < 10.00 and tolerance value > 0.10 (Ghozali, 2018). The heteroscedasticity test is to test whether there is an inequality in the residual variance of an observation with other observations in the regression model (Ghozali, 2018). Heteroskedasticity can be tested by looking at the dispersion between SRESID and ZPRED, that is, whether a certain pattern exists or not. This decision is based on the following things: 1) If there is a certain pattern, for example the points form a certain regular pattern (wavy, widening and tapering), it means that heteroscedasticity has occurred. 2) If there is no clear pattern and the points are above and below 0 on the Y axis, then heteroscedasticity does not occur (Ghozali, 2018). There is another way to validate the variant test, namely the park test. This means that if the significance level value of the independent variable exceeds 0.05, it can be concluded nat the regression model in this research does not contain symptoms of heteroscedasticity.

Hypothesis testing, namely carrying out simultaneous tests (f), partial tests (t) and the coefficient of determination tests (R-squared). The F test (simultaneous test) is carried out to determine the effect of the independent variable on the dependent variable as a whole or together. This means that the independent variable has an influence on the dependent variable. According to Ghozali (2016), partial hypothesis testing can be proven using the t test formula. The purpose of the t-statistical test is to check whether each independent variable (X) has an influence on the variable or is independent (Y). By using a significance level of 5% and degree of freedom (df) to test the effect of df = n - 2, you will see a t table value of 2 (two) followed by a calculated t value for a two-sided test. According to Ghozali (2016), the coefficient of determination test is used to find out how much influence are independent variable has on the dependent variable. The coefficient of determination is a measure used to determine whether or not the suitability or accuracy of a value or egression line with sample data. If the correlation coefficient value is known, then the coefficient of determination is obtained by squaring it.



Impact

Factor: 5.725

www.ijprems.com

Vol. 04, Issue 03, March 2024, pp: 942-952

editor@ijprems.com

## . RESULTS AND DISCUSSION

## 4.1 Validity Test

In determining whether or not an item is appropriate to use, a significant test is usually carried out, meaning it is considered valid if it correlates significantly with the total, or if you carry out a direct assessment if the minimum correlation limit is 0.30. In connection with the values mentioned above, it is necessary to carry out validity tests for each variable that will be used in hypothesis testing. For this reason, a validity test will be presented for the Employee Performance variable which can be presented in the following table:

Kode			Batas	
Pertanyaan	Korelasi	Sig	Minimal	Keputusan
			Korelasi	
Y.1	0.637	0,000	0,30	Valid
Y.2	0.464	0,000	0,30	Valid
Y.3	0.539	0,000	0,30	Valid
Y.4	0.641	0,000	0,30	Valid
Y.5	0.625	0,000	0,30	Valid
Y.6	0.474	0,000	0,30	Valid
Y.7	0.529	0,000	0,30	Valid
Y.8	0.436	0,001	0,30	Valid
Y.9	0.483	0,000	0,30	Valid

Table 1 Validity Test Results for Employee Performance Variable

Sumber : SPSS Versi.26

In table 1, namely the results of the validity test for the Employee Performance variable with 9 question items, it turns out that the correlation value is above 0.30, where the correlation value for the four question items is between 0.637 - 0.483 because the correlation value is above 0.30 with each question having a significant correlation ( $\alpha < 0.05$ ) means that it can be said that all question items can be said to be valid.

Then a validity test will be presented for the Work Environment variable which can be seen in the following table:

 Table 2 Validity Test Results for Work Environment Variable

Kode			Batas	
Pertanyaan	Korelasi	Sig	Minimal	Keputusan
			Korelasi	Reputusan
X1.1	0.792	0,000	0,30	Valid
	0.707			
X1.2	0.727	0,000	0,30	Valid
X1.3	0.706	0,000	0,30	Valid
A1.5	0.700	0,000	0,30	valiu
X1.4	0.761	0,000	0,30	Valid
X1.5	0.490	0,000	0,30	Valid

In table 2, namely me results of the validity test for the work environment variable with 5 question items, it turns out that the correlation value is above 0.30, where the correlation value for the four question items is between 0.792 - 0.490 because the correlation value is above 0.30 with each question having a significant correlation ( $\alpha < 0.05$ ) means that it can be said that all question items can be said to be valid.

Then a validity test will be presented for the Work Discipline variable which an be seen in the following table:



e-ISSN : 2583-1062

www.ijprems.com editor@ijprems.com

## Vol. 04, Issue 03, March 2024, pp: 942-952

Impact Factor: 5.725

Table 3         Validity Test Results for the Work Discipline van	iable
-------------------------------------------------------------------	-------

	-			~r
Kode			Batas	
Pertanyaan	Korelasi	Sig	Minimal	Keputusan
			Korelasi	Reputusan
X2.1	0,664	0,000	0,30	Valid
X2.2	0,404	0,002	0,30	Valid
X2.3	0,667	0,000	0,30	Valid
X2.4	0,503	0,000	0,30	Valid
X2.5	0,522	0,000	0,30	Valid
X2.6	0,512	0,000	0,30	Valid
X2.7	0,679	0,000	0,30	Valid
X2.8	0,353	0,000	0,30	Valid
X2.9	0,576	0,000	0,30	Valid

In table 14, namely the results of the validity test for the Work Discipline variable with 9 question items, it turns out that the correlation value is above 0.30, where the correlation value for the four question items is between 0.664 - 0.576 because the correlation value is above 0.30 with each question having a significant correlation ( $\alpha < 0.05$ ) means that it can be said that all question items can be said to be valid.

Then a validity test will be presented for the Cooperation variable which  $\frac{53}{2}$  and be seen in the following table:

Kode			Batas	
Pertanyaan	Korelasi	Sig	Minimal	Keputusan
			Korelasi	Roputusan
X3.1	0,432	0,001	0,30	Valid
X3.2	0,604	0,000	0,30	Valid
X3.3	0,590	0,000	0,30	Valid
X3.4	0,387	0,004	0,30	Valid
X3.5	0,541	0,000	0,30	Valid
X3.6	0,564	0,000	0,30	Valid
X3.7	0,550	0,000	0,30	Valid
X3.8	0,567	0,000	0,30	Valid
X3.9	0,584	0,000	0,30	Valid

 Table 4 Validity Test Results for the Cooperation variable

In able 15, namely the results of the validity test for the Cooperation variable with 9 question items, it turns out that the correlation value is above 0.30, where the correlation value for the four question items is between 0.432 - 0.584 because the correlation value is above 0.30 with each question having a significant correlation ( $\alpha < 0.05$ ) means that it can be said that all question items are be said to be valid.

#### 4.2 Reliability Test

The reliability test is carried out after a validity est is carried out and the test is in the form of a valid statement or question. Cronbach's alpha ranged from 0.50 to 0.60. In this study the researcher chose a reliability coefficient of 0.60. The reliability testing criteria are as follows:

Table 5 Reliability Test results					
Variabel	Jumlah	Cronbach's	Kultzula	Keteranga	
Penelitian	item	alpha	Kriteria	n	
Lingkungan Kerja	5	0,718	0,60	Reliable	
Disiplin Kerja	9	0,680	0,60	Reliable	
Kerjasama	9	0,689	0,60	Reliable	
Kinerja Pegawai	9	0,686	0,60	Reliable	
Jumlah	32				

Table 5 Reliability Test results

Table 16, namely the results of the reliability test with 4 variables and 32 question items, turns out to have Cronbach's alpha for the three variables between 0.718 - 0.686. It can be said that of the 32 question items that will be used, all question items can be categorized as reliable because they have Cronbach's alpha above 0.60. Thus, it can be said that all question items that have been processed have a high level of reliability in the hypothesis testing process.



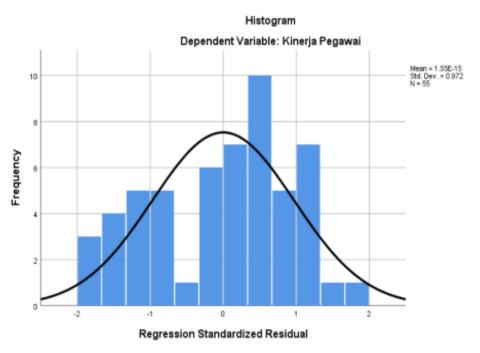
Factor: 5.725

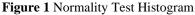
# www.ijprems.com editor@ijprems.com

### 4.3 Classical Assumptions Test

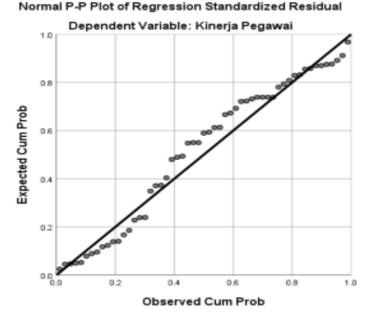
## 4.3.1 Normality Test

The purpose of the data normality test is to test whether the confounding variables or residuals in the regression are normally distributed or not.





From Figure 1 above,<sup>63</sup> can be seen that the results of the data normality test are normally distributed, because the histogram image above has a line that forms a bell and has a balanced convexity in the middle.



# Figure 2 PP-Plot Normality Test

Based on Figure 2 above, the results of data normality testing using the PP-Plot image show that the data points are spread around the diagonal line so it can be said that this data is normally distributed.

From Figure 1 and Figure 2 above, it can be concluded that after testing  $\frac{57}{2}$  data for normality, the employee performance variables are normally distributed.

To check whether the diagonal line data is normally distributed or not, the Kolmogorov Smirpov test (1 KS sample) is carried out, namely by looking at the residual data whether it is normally distributed or not. If the Asymp.sig (2-tailed) value is > significant level ( $\alpha = 0.05$ ), the residual is normally distributed.



e-ISSN : 2583-1062

www.ijprems.com editor@ijprems.com

## Vol. 04, Issue 03, March 2024, pp: 942-952

Impact Factor: 5.725

Table 6 One-sample Kolmogorov-Smirnov Normality Test
------------------------------------------------------

One-Sample Kolmogorov-Smirnov Test			
		Unstandardized Residual	
Ν		55	
Normal Parameters <sup>a,b</sup>	Mean	0.0000000	
	Std. Deviation	2.66738118	
Most Extreme	Absolute	0.113	
Differences	Positive	0.085	
	Negative	-0.113	
Test Statistic		0.113	
Asymp. Sig. (2	.078°		
a. Test distribution is Normal.			
b. Calculated from data.			
c. Lilliefors Significance Correction.			

From table 6 of the SPSS results above,  $\frac{15}{4}$  is known that the significance value of the normality test variable Asiymp.Sig (2-tailed) is 0.078, which is greater than 0.05. Based on the assessment of the Kolmogorov-Smirnov normality test above, it can be concluded that the data is normally distributed.

Thus, overall it can be concluded that the data observation values are normally distributed and can be continued with other classical assumption tests. 26

## 4.5.2 Multicollinearity Test

The purpose of the multicollinearity test is to test whether there is a correlation between independent variables in a regression model. This test was carried out by looking at the Tolerance and Variance Inflation Factor (VIF) values from the analysis results using SPSS. If the tolerance value is greater than 0.10 of the VIF is smaller than 10, it can be concluded that multicollinearity does not occur.

The multicollinearity test of the questionnaire results that have been distributed to respondents can be seen in the following table.

	Table / Matteonnearity Test Results				
	Coefficients <sup>a</sup>				
		Collinearity St	atistics		
M	odel	Tolerance	VIF		
1	Lingkungan	0.668	1.497		
	Kerja				
	Disiplin Kerja	0.612	1.633		
	Kerjasama	0.623	1.604		
a.	a. Dependent Variable: Kinerja Pegawai				

#### Table 7 Multicolinearity Test Results



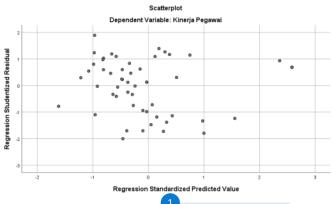
www.ijprems.com	Vol. 04, Issue 03, March 2024, pp: 942-952	Impact Factor:
editor@ijprems.com		5.725

assed on table 17 above, it can be seen that the variance inflation factor (VIF) number is smaller than 10, including work environment 1,497 < 10, 1,633 < 10 and 1,604 < 10 and work environment tolerance values 0.668 > 0.10, work discipline 0.612 > 0.10 and Work equals 0.623 > 0.10 so it can be said to be free from multicollinearity.

### 4.3.3 Heteroscedasticity Test

Heteroskedasticity can be tested by looking at the dispersion between SRESID and ZPRED, i.e. whether a particular pattern exists or not. The decision is based on the following: 1) If there is a certain pattern, for example the dots form a certain regular pattern (wavy, widening and tapering), it means that heteroscedasticity has occurred. 2) If there is no clear pattern and the points are above and below 0 on the Y axis, then heteroscedasticity does not occur (Ghozali, 2018).

A good regression model is one where heteroscedasticity does not occur.





From the graph above, it can be seen that the test graph meets the requirements for heteroscedasticity, where (Ghozali, 2018) says that if it does not form a clear pattern and the points are spread above and below zero on the Y axis, then it indicates that heteroscedasticity does not occur. The graph above can be said to be free from heteroscedasticity.

## .4 Multiple Linear Regression

Linear regression analysis is an exploratory hypothesis analysis method or technique that tests whether there is an influence (regression) between one variable and another variable expressed in a mathematical equation. Multiple linear regression analysis functions to test the influence of two or more independent variables (X) on a dependent variable (Y).

	Coefficients <sup>a</sup>						
		Unstand	ardized	Standardized			
		Coeffi	cients	Coefficients			
			Std.				
Model		В	Error	Beta	t	Sig.	
1	(Constant)	5.288	4.258		1.242	0.220	
	Lingkungan Kerja	0.319	0.143	0.259	2.239	0.030	
	Disiplin Kerja	0.291	0.133	0.264	2.180	0.034	
	Kerjasama	0.376	0.124	0.364	3.037	0.004	
a.	Dependent Va	ariable: Kir	erja Pega	wai			

The table above provides information regarding the regression equation, namely how much the work environment variable (X1), work discipline variable (X2) and cooperation variable (X3) predict on the employee performance variable (Y). The regression equation formula for this analysis or research is  $\frac{32}{1} = a + b1X1 + b2X2 + b3X3 + e$  or Y = 5.288 + 0.312 X1 + 0.291 X2 + 0.376 X3 + e. Thus, that can be concluded:

a. If everything in the independent variables is considered zero then the employee performance value (Y) is 5,288 units b. The work environment regression coefficient X1 = 0.312, meaning, and if the work environment increases by 1, it will increase employee performance by 0.312. A positive coefficient means that there is a positive relationship between the work environment variable (X1) and employee performance (Y), where the higher the work environment variable (X1), the more employee performance (Y) will improve.



Vol. 04, Issue 03, March 2024, pp: 942-952

Impact Factor: 5.725

## www.ijprems.com editor@ijprems.com

c. Work discipline regression coefficient X2 = 0.291, meaning that if work discipline increases by 1, employee performance will increase by 0.291. The coefficient is positive, meaning that here is a positive relationship between the work discipline variable (X2) and employee performance (Y), where the higher the work discipline variable (X2), the more employee performance (Y) will improve.

d. The cooperation regression coefficient X3 = 0.376, meaning that if cooperation increases by 1, it will increase employee performance by 0.376. The coefficient is positive, meaning that there is a positive relationship between the cooperation variable (X3) and employee performance (Y), where the higher the cooperation variable (X3), the more employee performance (Y) will improve.

 Table 9 Simultaneous Test Results

## 4.5 Hypothesis testing

## 4.5.1 Simultaneous Test

			ANOVA	a		
		Sum of		Mean		
M	odel	Squares	df	Square	F	Sig.
1	Regression	456.231	3	152.077	20.187	.000 <sup>b</sup>
	Residual	384.206	51	7.533		
	Total	840.436	54			
a.	Dependent Va	ariable: Kin	erja Pega	wai		
b.	b. Predictors: (Constant), Kerja sama, Lingkungan Kerja, Disiplin					
Ke	Kerja					

It can be seen from table 9 above that F-count is 20,187 while F-table is 2.79 which can be seen at  $\alpha = 0.05$  (see attached table F). The probability of being significant is much smaller than 0.05, namely 0.000 <0.05, so the regression model can be said that in this study are work environment, work discipline and cooperation simultaneously have a positive and significant effect on employee performance.

## 4.5.2 Partial Test

	Coefficients <sup>a</sup>						
		Unstand	lardized	Standardized			
		Coeffi	cients	Coefficients			
			Std.				
M	odel	В	Error	Beta	t	Sig.	
1	(Constant)	5.288	4.258		1.242	0.220	
	Lingkungan	0.319	0.143	0.259	2.239	0.030	
	Kerja						
	Disiplin	0.291	0.133	0.264	2.180	0.034	
	Kerja						
	Kerjasama	0.376	0.124	0.364	3.037	0.004	
a.	a. Dependent Variable: Kinerja Pegawai						

## Table 10 Partial Test Results

Based on table 10 above it can be seen that:

- The influence of the work environment on employee performance <sup>17</sup> the results of the t test show that the Work Environment variable has a t value of 2.239 with a significance level of 0.030 which is smaller than 0.05 (sig 0.030 < 0.05), this indicates that H0 is rejected and Ha accepted. Based on this analysis, it can be concluded that the work environment has a positive and significant effect on employee performance.</li>
- 2) The influence of work discipline on employee performance The results of the t test show that the Work Discipline variable has a t value of 2,180 with a significance level of 0.034 which is smaller than 0.05 (sig 0.034 < 0.05), this indicates mat H0 is rejected and Ha accepted. Based on this analysis, a can be concluded that work discipline has a positive and significant effect on employee performance.</p>
- 3) The effect of cooperation on employee performance The results of the t test show that the recruitment variable has a t value of 3.037 with a significance level of 0.004 which is smaller than 0.05 (sig 0.004 < 0.05), this indicates that Ho is rejected and Ha accepted. Based on this analysis, it can be concluded that cooperation has a positive and significant effect on employee performance.</p>



www.ijprems.com

editor@ijprems.com

Vol. 04, Issue 03, March 2024, pp: 942-952

Factor: 5.725

## -.5.3 Coefficient of Determination Test

Table	Table 11 Coefficient of Determination Results					
	Model Summary <sup>b</sup>					
				Std.		
			Adjusted	Error of		
		R	R	the		
Model	R	Square	Square	Estimate		
1	.737ª	0.543	0.516	2.745		
a. Predic	tors: (Con	stant), Ke	rjasama,			
Lingkungan Kerja, Disiplin Kerja						
b. Deper	b. Dependent Variable: Kinerja Pegawai					

Based on table 11 above it can be explained as follows:

a. The Adjusted R<sup>2</sup> Square figure is 0.516 which can be called the coefficient of determination, which in this case means that 51.6% of employee performance can be obtained and explained by the work environment, work discipline and cooperation. Meanwhile, the remaining 100% - 51.6% = 48.4% is explained by other factors or variables outside the model, such as leadership style, wages and work motivation and others.

b. The x Square value of 0.543s shows that there is a close relationship between the work environment, work discipline and cooperation.

# 5. CONCLUSIONS

Based on data analysis and discussion of research results, the following conclusions can be drawn:

1. The work environment has a positive and significant effect on employee performance at the Department of Manpower, Investment and One-Stop Integrated Services (DISNAKER, PM-PTSP) Malang City.

2. Work discipline has a positive and significant effect on employee performance at the Department of Manpower, Investment and One-Stop Integrated Services (DISNAKER, PM-PTSP) Malang City.

3. Collaboration has a positive and significant effect on employee performance at the Department of Manpower, Investment and One-Stop Integrated Services (DISNAKER, PM PTSP) Malang City.

4. The work environment, work discipline and cooperation have a positive and significant effect on employee performance at the Department of Manpower, Investment and One Stop Integrated Services (DISNAKER, PM-PTSP) Malang City.

# 6. SUGGESTIONS

the suggestions that can be given through the results of this research are as follows:

1. Employees must continue to improve their level of discipline, such as arriving on time at the specified time, and when leaving work they must comply with what is set by the agency.

24 is recommended that employees maintain an ethical level of service to the community.

<sup>72</sup>/<sub>3</sub>. To improve employee performance, it is necessary to pay attention to teamwork so that employee loyalty will increase.
4. DISNAKER, PM-PTSP Malang City also needs to pay attention to a healthy work environment and away from commotion or noise so that employees can work comfortably and safely, so that their performance will increase.

5. For further research, it is recommended to conduct research in other, larger agencies or companies so that you can compare the collaboration that occurs within agencies or companies.

# 7. LIMITATIONS

Several limitations in this research: In the process of collecting data, the information provided by respondents through questionnaires sometimes does not show the respondents' true opinions, this happens because sometimes there are differences in thoughts, assumptions and different understandings for each respondent, as well as other factors such as the honesty factor in filling in respondents' opinions in their questionnaires.



# INTERNATIONAL JOURNAL OF PROGRESSIVE<br/>RESEARCH IN ENGINEERING MANAGEMENT<br/>AND SCIENCE (IJPREMS)e-ISSN :<br/>2583-1062

www.ijprems.com

## editor@ijprems.com 8. REFERENCES

- [1] Ananda, R. H. (2019). Pengaruh Disiplin Kerja Dan Lingkungan Kerja Terhadap Kinerja Karyawan Dinas Pekerjaan Umum, Perumahan Dan Energi Sumber Daya Mineral.Yogyakarta.
- [2] Andy, F.B. (2023). Pengaruh Lingkungan Kerja dan Kerjasama Tim Terhadap Produktivitas Kerja Karyawan.
- [3] Armstrong, (2009). Pengaruh Disiplin Kerja Dan Lingkungan Kerja Terhadap Kinerja Karyawan Dinas Pekerjaan Umum, Perumahan Dan Energi Sumber Daya Mineral. Hal.2-3.
- [4] Armstrong. (2017). Pengaruh Lingkungan Kerja, Disiplin Kerja, Kerjasama Tim Terhadap Kinerja Karyawan PT POS INDONESIA PUSAT SURAKARTA. Hal.2
- [5] Arisanti, (2019). Pengaruh Motivasi Kerja Dan Disiplin Kerja Terhadap Kinerja Karyawan Pada PT Pegadaian (Persero) Cabang Nganjuk. Jurnal Ilmiah Mahasiswa Ekonom.
- [6] Budi. (2021). Pengaruh lingkungan kerja, motivasi kerja, komunikasi internal dan kerjasama tim terhadap produktivitas kerja karyawan sekolah swasta. Bunga Matahari Kota Banda Aceh. Vol. 11, No. 2: 171-173.
- [7] Eva Silvani Lawasi, Boge Triatmanto. Pengaruh Komunikasi, Motivasi dan Kerjasama Tim terhadap Peningkatan Kinerja Karyawan. Vol. 5, No. 1, 2017, hal. 2.
- [8] Ferawati, A. (2017). Pengaruh Lingkungan Kerja Dan Disiplin Kerja Terhadap Kinerja Karyawan. Agora. 5(1).
- [9] Hanafi. (2018). Pengaruh Lingkungan Kerja, Disiplin Kerja, Kerjasama Tim Terhadap Kinerja Karyawan PT POS INDONESIA PUSAT SURAKARTA. Hal.1-2.
- [10] Hidayat, Z. (2012). Pengaruh Lingkungan Kerja dan Disiplin Kerja Serta Motivasi Kerja Terhadap Kinerja Karyawan Perusahaan Daerah Air Minum (PDAM) Kabupaten Lumajang. Jurnal Penelitan Ilmu Ekonomi (WIGA), vol. (2)1
- [11] Laela Eka, S. (2023). Pengaruh Lingkungan Kerja Dan Disiplin Kerja Terhadap Kinerja Karyawan Pt. Bank Rakyat Indonesia (Persero) Tbk Kantor Cabang Jember. 42-48.
- [12] Lawasi, Eva S. & Triatmanto, Boge. (2017). Pengaruh Komunikasi, Motivasi dan Kerjasama Tim Terhadap Peningkatan Kinerja Karyawan. Jurnal Manajemen dan Kewirausahaan (JMDK, vol (5) no 1
- [13] Lawasi, E. S., & Triatmanto, B. (2017). Pengaruh komunikasi, motivasi dan kerjasama tim terhadap peningkatan kinerja karyawan. Jurnal Manajemen Dan Kewirausahaan (JMDK). 47–57.
- [14] Noor Rika, D.I. (2018). Pengaruh Lingkungan Kerja Terhadap Disiplin Kerja Dan Semangat Kerja Karyawan (Studi Pada Karyawan PDAM Kota Malang). 58-59.
- [15] Nugroho, Arief P. (2020). Analisis Pengaruh Lingkungan kerja, Kerjasama Tim dan Disiplin Kerja Terhadap Kinerja Karyawan.
- [16] Oktabintoro, A.S. (2021). Pengaruh Lingkungan Kerja, Disiplin Kerja, Kerjasama Tim Terhadap Kinerja Karyawan PT POS INDONESIA PUSAT SURAKARTA. Surakarta.
- [17] Putri, D.A. (2020). Pengaruh Lingkungan Kerja, Disiplin Kerja Dan Kerjasama Tim Terhadap Kinerja Karyawan Petugas Keamanan Pada Universitas Surabaya (Ubaya). Diploma Thesis, STIE Mahardhika Surabaya.
- [18] Siagian, (2003). Pengaruh Lingkungan Kerja, Disiplin Kerja, Kerjasama Tim Terhadap Kinerja Karyawan PT POS INDONESIA PUSAT SURAKARTA. Hal.2-3.
- [19] Suwanto, S. (2019). Pengaruh Disiplin Kerja Dan Motivasi Kerja Terhadap Kinerja Karyawan Pada Rumah Sakit Umum Tangerang Selatan. JENIUS (Jurnal Ilmiah Manajemen Sumber Daya Manusia), 3(1), 16-23.
- [20] Wirawan. (2009). Pengaruh Lingkungan Kerja, Disiplin Kerja, Kerjasama Tim Terhadap Kinerja Karyawan PT POS INDONESIA PUSAT SURAKARTA. Hal.2
- [21] Widya, S. (2021). Pengaruh Disiplin Kerja Dan Lingkungan Kerja Terhadap Kinerja Karyawan Rumah Sakit Awal Bros Ujung Batu. Batusangkar.
- [22] Wuri, N.S. (2022). Pengaruh Kerjasama Tim, Lingkungan Kerja, Kesehatan Dan Keselamatan Kerja Terhadap Kinerja Karyawan (Studi Khasus Pada Klinik Pratama Rawat Inap Prisdhy). Vol 1, No 3.
- [23] Yudiningsih, et.al. (2016). Pengaruh Lingkungan Kerja, Disiplin Kerja, Kerjasama Terhadap Kinerja Karyawan PT POS INDONESIA PUSAT SURAKARTA. Hal.2.

5% Publications database



# • 19% Overall Similarity

Top sources found in the following databases:

- 13% Internet database
- 16% Submitted Works database

## **TOP SOURCES**

The sources with the highest number of matches within the submission. Overlapping sources will not be displayed.

School of Business and Management ITB on 2018-07-30 Submitted works	<
<b>ijebmr.com</b> Internet	<
mail.ejbmr.org Internet	<
namibian-studies.com Internet	<
proceeding.unpkediri.ac.id	<
Universitas Muria Kudus on 2016-08-24 Submitted works	<
openaccessojs.com Internet	<
President University on 2020-01-31 Submitted works	<
core.ac.uk Internet	<



10	ieomsociety.org Internet	<1%
11	Higher Education Commission Pakistan on 2011-02-08 Submitted works	<1%
12	ejournal.aibpm.org Internet	<1%
13	Higher Education Commission Pakistan on 2022-08-07 Submitted works	<1%
14	Universitas International Batam on 2017-11-16 Submitted works	<1%
15	<b>ejournal.undiksha.ac.id</b> Internet	<1%
16	<b>ijrpr.com</b> Internet	<1%
17	penerbitgoodwood.com Internet	<1%
18	<b>ijsred.com</b> Internet	<1%
19	Universitas Diponegoro on 2023-07-17 Submitted works	<1%
20	Universitas Muria Kudus on 2016-08-22 Submitted works	<1%
21	hrpub.org Internet	<1%



slideshare.net	<1%
Universitas Merdeka Malang on 2023-03-30 Submitted works	<1%
library.acadlore.com Internet	<19
Universitas Ibn Khaldun on 2020-10-05 Submitted works	<1%
Universitas Mulawarman on 2019-09-26 Submitted works	<19
<b>ejournal.karinosseff.org</b> Internet	<1%
<b>ejournal.stiesia.ac.id</b> Internet	<1%
Lindawati Gani, Beta Y. Gitaharie, Zaäfri A. Husodo, Ari Kuncoro. "Com Publication	<19
Universitas Muria Kudus on 2018-03-05 Submitted works	<1%
digilib.yarsi.ac.id Internet	<1%
eprints.walisongo.ac.id	<1%
Anang Rizky Alfahiz. "Analysis of the Relationship of Retained Earning	<1



34	Rosnaini Daga. "Influence of Knowledge and Attitude towards Costun Publication	ne <1%
35	<b>repository.unika.ac.id</b> Internet	<1%
36	scholar.ui.ac.id	<1%
37	Universitas Merdeka Malang on 2018-02-12 Submitted works	<1%
38	<b>digilib.uinsa.ac.id</b> Internet	<1%
39	<b>journal.unj.ac.id</b> Internet	<1%
40	ojs.unisbar.ac.id Internet	<1%
41	pdffox.com Internet	<1%
42	Universitas Muria Kudus on 2016-04-07 Submitted works	<1%
43	<b>journal.staihubbulwathan.id</b> Internet	<1%
44	<b>journal.universitasbumigora.ac.id</b> Internet	<1%
45	saburai.id Internet	<1%



Padjadjaran University on 2019-03-09 Submitted works	<1%
Universitas Muhammadiyah Ponorogo on 2019-02-21 Submitted works	<1%
Universitas Muria Kudus on 2016-09-27 Submitted works	<1%
Universitas Putera Batam on 2019-07-03 Submitted works	<1%
acityajournal.com Internet	<1%
bdtd-dev.sc.usp.br Internet	<1%
coursehero.com Internet	<1%
Surjani Wonorahardjo, Sari Karmina, Habiddin. "Improving Assessment Publication	<1%
Universitas Merdeka Malang on 2021-05-20 Submitted works	<1%
digilib.uin-suka.ac.id	<1%
Al Hussein bin Talal University on 2024-08-03 Submitted works	<1%
Chartered Institute of Personnel Management CIPM on 2022-01-04 Submitted works	<1%

✓ iThenticate<sup>∞</sup>

Politeknik Pariwisata Bali on 2023-05-31 Submitted works	<1%
President University on 2017-05-10 Submitted works	<1%
President University on 2018-04-18 Submitted works	<1%
Riccardo Russo. "Statistics for the Behavioural Sciences - An Introduction	<sup>i</sup> <1%
School of Business and Management ITB on 2019-12-09 Submitted works	<1%
Sriwijaya University on 2019-09-26 Submitted works	<1%
Universitas Merdeka Malang on 2020-03-10 Submitted works	<1%
Universitas Negeri Jakarta on 2020-12-07 Submitted works	<1%
Universiti Selangor on 2016-11-08 Submitted works	<1%
<b>ejurnal.provisi.ac.id</b> Internet	<1%
jmas.unbari.ac.id Internet	<1%
journal.al-matani.com Internet	<1%



journal.unnes.ac.id Internet	<1%
jurnal.fkip.unila.ac.id Internet	<1%
repository.syekhnurjati.ac.id	<1%
repository.uin-malang.ac.id	<1%
researchsquare.com Internet	<1%
Massey University on 2020-11-13 Submitted works	<1%
School of Business and Management ITB on 2017-12-08 Submitted works	<1%
School of Business and Management ITB on 2018-02-07 Submitted works	<1%
Pennsylvania State System of Higher Education on 2023-07-29 Submitted works	<1%
President University on 2018-04-20 Submitted works	<1%
Sriwijaya University on 2019-05-20 Submitted works	<1%



Excluded from Similarity Report		
Crossref database	<ul> <li>Crossref Posted Content database</li> </ul>	
Bibliographic material	Abstract	
<ul> <li>Manually excluded sources</li> </ul>		
EXCLUDED SOURCES		
<b>journal.jis-institute.org</b> Internet		18%
jurnal.unprimdn.ac.id Internet		17%
Hurriyati Ratih, Tjahjono Benny, GafarAbd Publication	ullah Ade, Sulastri, Lisnawati. "Adva	16%
iiste.org Internet		16%
e-journal.stie-kusumanegara.ac.id		16%
<b>e-journal.uajy.ac.id</b> Internet		12%
Universitas Brawijaya on 2019-03-28 Submitted works		12%
<b>e-journal.unair.ac.id</b> Internet		11%
<b>repository.ub.ac.id</b> Internet		11%



repo.ppb.ac.id	11%
Dian Puteri Ramadhani, Indira Rachmawati, Cahyaningsih, Nidya Dudija et al. " Publication	<sup>•</sup> 11%
journal.formosapublisher.org	10%
sois.uum.edu.my Internet	10%
Irwan Trinugroho, Evan Lau. "Business Innovation and Development in Emergi Publication	<sup>.</sup> 10%
enrichment.iocspublisher.org	9%
ijefm.co.in Internet	9%
bircu-journal.com Internet	9%
ijprems.com Internet	9%
openacessjournal.com Internet	9%
world.journal.or.id	9%
dinastipub.org Internet	9%



ejournal.seaninstitute.or.id	8%
Badri Munir Sukoco, Rahmat Heru Setianto, Nidya Ayu Arina, Ade Gafar Abdull Publication	8%
Universitas Samudra on 2020-03-18 Submitted works	8%
globalscientificjournal.com Internet	8%
media.neliti.com Internet	8%
Nyenrode Business Universiteit on 2024-06-15 Submitted works	8%
proceeding.dharmawangsa.ac.id	8%
CSU, Hayward on 2024-04-08 Submitted works	8%
ijmmu.com Internet	8%
Istanbul Aydin University on 2024-01-25 Submitted works	8%
Forum Perpustakaan Perguruan Tinggi Indonesia Jawa Timur on 2023-04-04 Submitted works	8%
Ari Kuncoro, Viverita, Sri Rahayu Hijrah Hati, Dony Abdul Chalid. "Enhancing B	7%



conference.loupiasconference.org	7%
Academic Library Consortium on 2019-12-09 Submitted works	7%
Academic Library Consortium on 2019-12-09 Submitted works	7%
School of Business and Management ITB on 2023-01-11 Submitted works	7%
ejournal.joninstitute.org	7%
Universitas Merdeka Malang on 2023-06-29 Submitted works	7%
acomc.uny.ac.id Internet	7%
-	7% 7%
Internet School of Business and Management ITB on 2023-01-13	
Internet School of Business and Management ITB on 2023-01-13 Submitted works Richard Stockton College of New Jersey on 2023-06-19	7%
Internet School of Business and Management ITB on 2023-01-13 Submitted works Richard Stockton College of New Jersey on 2023-06-19 Submitted works ejournal.up45.ac.id	7%



Universitas Jenderal Soedirman on 2024-01-31 Submitted works	7%
Siska Noviaristanti, Ong Hway Boon. "Sustainable Future: Trends, Strategies a Publication	7%
journal.umg.ac.id Internet	7%
Universitas Jenderal Soedirman on 2022-10-07 Submitted works	6%
Universitas Jenderal Soedirman on 2022-10-07 Submitted works	6%
Northern Caribbean University on 2023-10-13 Submitted works	6%
jurnaltarbiyah.uinsu.ac.id	6%
ejournal.polbeng.ac.id	6%
jurnal.stie-aas.ac.id Internet	6%
Universitas Dian Nuswantoro on 2018-04-05 Submitted works	6%
ijssr.ridwaninstitute.co.id Internet	6%
researchgate.net	6%



Universitas Dian Nuswantoro on 2018-04-05 Submitted works	6%
Universitas Dian Nuswantoro on 2018-04-05 Submitted works	6%
Universitas Dian Nuswantoro on 2018-04-05 Submitted works	6%
smartlib.umri.ac.id	6%
Universitas Jenderal Soedirman on 2022-05-13 Submitted works	6%
Atie Rachmiatie, Ike Junita Triwardhani, Alhamuddin, Cep Ubad Abdullah. "Isla Publication	6%
repository.fe.unj.ac.id	6%
	6% 6%
Internet e-journal.uac.ac.id	
Internet e-journal.uac.ac.id Internet jsss.co.id	6%
Internet e-journal.uac.ac.id Internet jsss.co.id Internet Management & Science University on 2019-05-21	6%



Universitas Jember on 2023-04-11 Submitted works	5%
University of Sydney on 2023-08-25 Submitted works	5%
University of Sydney on 2023-08-25 Submitted works	5%
Sriwijaya University on 2023-04-16 Submitted works	5%
ijconf.org Internet	5%
apjbet.com Internet	5%
Universitas Jenderal Soedirman on 2022-08-18 Submitted works	5%
Universitas Muhammadiyah Sinjai on 2021-12-24 Submitted works	5%
zenodo.org Internet	5%
Cyprus Academic Library Consortium on 2019-02-04 Submitted works	5%
Siska Noviaristanti. "Contemporary Research on Business and Management", Publication	5%
Universitas Negeri Surabaya The State University of Surabaya on 2020-02-14 Submitted works	5%



Trisakti University on 2020-12-15 Submitted works	5%
Siska Noviaristanti, Hasni Mohd Hanafi, Donny Trihanondo. "Understanding Di Publication	5%
Management & Science University on 2019-05-09 Submitted works	5%
allmultidisciplinaryjournal.com	5%
jurnalekonomi.unisla.ac.id	5%
scribd.com Internet	5%
bircu-journal.com Internet	5%
Submitted works	5%
Submitted works	5%
Ratih Hendayani, Indira Rachmawati, Hani Gita Ayuningtias, C. Cahyaningsih, Publication	5%
Universitas Jenderal Soedirman on 2023-02-05 Submitted works	5%
School of Business and Management ITB on 2023-01-19 Submitted works	5%



School of Business and Management ITB on 2023-01-17 Submitted works	5%
Sriwijaya University on 2019-07-26 Submitted works	5%
Universitas Jenderal Soedirman on 2021-01-28 Submitted works	5%
Universitas Dian Nuswantoro on 2018-04-05 Submitted works	5%
jes.ejournal.unri.ac.id	5%
Schwarz, Valentina. "Investigating the Effects of Inflation on Brand Loyalty to Publication	5%
Submitted works	5%
Sriwijaya University on 2019-07-27 Submitted works	5%
unisbank.ac.id Internet	5%
Universitas Jenderal Soedirman on 2019-07-03 Submitted works	5%
Universitas Jenderal Soedirman on 2020-08-07 Submitted works	5%
Universitas Mercu Buana on 2018-10-18 Submitted works	5%



repository.unisda.ac.id	5%
jurnal.ceredindonesia.or.id	4%
Sriwijaya University on 2019-07-13 Submitted works	4%
Universitas Respati Indonesia on 2024-03-07 Submitted works	4%
garuda.kemdikbud.go.id	4%
School of Business and Management ITB on 2019-01-29 Submitted works	4%
ejurnal.unespadang.ac.id	4%
Australian Institute of Business on 2023-03-10 Submitted works	4%
semnas.univbinainsan.ac.id	4%
Universitas Muhammadiyah Sumatera Utara on 2019-01-16 Submitted works	4%
Pasundan University on 2022-05-10 Submitted works	4%
School of Business and Management ITB on 2019-04-16 Submitted works	4%



ijisrt.com Internet	4%
Satria Bangsawan, MS Mahrinasari, Ernie Hendrawaty, Rindu Rika Gamayuni e Publication	4%
Submitted works	4%
The 11th International Workshop And Conference Of Asean Studies In Linguis Publication	4%
Sriwijaya University on 2021-02-02 Submitted works	4%
Sriwijaya University on 2021-02-01 Submitted works	4%
journal.conference.umpalopo.ac.id	4%
doaj.org Internet	4%
DeVry, Inc. on 2023-07-29 Submitted works	4%
Asia Pacific University College of Technology and Innovation (UCTI) on 2023 Submitted works	4%
Intercollege on 2023-02-13 Submitted works	4%
ESLSCA Business School (Cairo) on 2023-05-07 Submitted works	4%



Monash University on 2023-04-28 Submitted works	4%
Universitas Raharja on 2021-01-15 Submitted works	4%
Sriwijaya University on 2020-12-17 Submitted works	4%
ijritcc.org Internet	4%
President University on 2018-04-12 Submitted works	4%
President University on 2023-04-21 Submitted works	4%
Botswana Accountancy College on 2023-05-05 Submitted works	4%
download.garuda.kemdikbud.go.id	4%
Sriwijaya University on 2022-02-16	4%
e-journal.unkhair.ac.id	4%
e-journal.unkhair.ac.id	4% 4%



Universitas Muhammadiyah Sumatera Utara on 2024-02-12 Submitted works	4%
Sriwijaya University on 2023-04-16 Submitted works	4%
ojs.journalsdg.org	4%
jurnal.dim-unpas.web.id	4%
School of Business and Management ITB on 2017-08-15 Submitted works	4%
Clemson University on 2023-10-11 Submitted works	4%
Xiamen University on 2023-12-25 Submitted works	4%
University of Hong Kong on 2023-05-04 Submitted works	4%
publikasi.mercubuana.ac.id	4%
ijpsat.org Internet	4%
testmagzine.biz Internet	4%
testmagzine.biz Internet	4%



Richard Stockton College of New Jersey on 2023-06-19 Submitted works	4%
Southville International School and Colleges on 2023-04-24 Submitted works	4%
St. Ursula Academy High School on 2022-11-02 Submitted works	4%
Indiana University on 2023-01-14 Submitted works	4%
Tabor College on 2022-08-13 Submitted works	4%
scilit.net Internet	4%
ijcm.academicjournal.io	4%
Universitas Pamulang on 2023-04-13 Submitted works	4%
Jabatan Pendidikan Politeknik Dan Kolej Komuniti on 2019-10-20 Submitted works	4%
President University on 2019-01-10 Submitted works	4%
<b>ijirmf.com</b> Internet	4%
jurnal.unmer.ac.id	4%



University of Western Sydney on 2023-08-06 Submitted works	4%
e-journal.trisakti.ac.id	4%
jurnalnasional.ump.ac.id	4%
ojs.unm.ac.id Internet	4%
Universitas Sebelas Maret on 2024-03-26 Submitted works	4%
Submitted works	4%
Universitas 17 Agustus 1945 Surabaya on 2020-01-21 Submitted works	4%
scientium.co.id	4%
Yusriadi Yusriadi. "The Role of Work Environment and Leadership on Employe Publication	4%
ejournal.upnvj.ac.id	4%
Academic Library Consortium on 2018-01-16 Submitted works	3%
Universitas Diponegoro on 2021-08-13 Submitted works	3%



Universitas Diponegoro on 2021-08-10 Submitted works	3%
eprints.ums.ac.id	3%
Universitas 17 Agustus 1945 Surabaya on 2022-08-05 Submitted works	3%
UM Surabaya on 2024-04-15 Submitted works	3%
Dwi Nanto, Maila D.H. Rahiem, Tita Khalis Maryati. "Emerging Trends in Techn Publication	3%
School of Business and Management ITB on 2018-02-07 Submitted works	3%
Universitas Mercu Buana on 2018-12-13 Submitted works	3%
Universitas Mercu Buana on 2018-12-12 Submitted works	3%
<b>ij-ebi.com</b> Internet	3%
prosiding.iainponorogo.ac.id	3%
repository.upi.edu Internet	3%
Universitas Diponegoro on 2021-08-24 Submitted works	3%



Sriwijaya University on 2023-04-16 Submitted works	3%
jurnal.pancabudi.ac.id	3%
ejournal.stikeskepanjen-pemkabmalang.ac.id	3%
Tajuddin Makka, Hisnol Jamali. "The Antecedents, Consequences, And Media Publication	3%
<b>ijmr.net.in</b> Internet	3%
caritulisan.com Internet	3%
School of Business and Management ITB on 2023-01-24 Submitted works	3%
ijsrp.org Internet	3%
Makokoe, Isaac. "Selected Antecedents Towards the Acceptance of M-Payme Publication	3%
Sriwijaya University on 2019-04-24 Submitted works	3%
businessdocbox.com Internet	3%
jurnal.polibatam.ac.id	3%



Universitas Dian Nuswantoro on 2018-04-05 Submitted works	3%
Universitas Dian Nuswantoro on 2018-04-05 Submitted works	3%
Universitas Dian Nuswantoro on 2018-04-05 Submitted works	3%
journal.um-surabaya.ac.id	3%
Hahnville High School on 2021-02-07 Submitted works	3%
School of Business and Management ITB on 2023-01-26 Submitted works	3%
Forum Perpustakaan Perguruan Tinggi Indonesia Jawa Timur on 2022-09-12 Submitted works	3%
Universitas Diponegoro on 2020-12-15 Submitted works	3%
Universitas Diponegoro on 2020-12-14 Submitted works	3%
Universitas Diponegoro on 2020-12-10 Submitted works	3%
Universitas Diponegoro on 2020-11-30 Submitted works	3%
jurnal.univpgri-palembang.ac.id	3%



Universitas Diponegoro on 2020-12-17 Submitted works	3%
jurnal.konselingindonesia.com Internet	3%
grafiati.com Internet	3%
jurnal.konselingindonesia.com Internet	3%
ijerfa.afdifaljournal.com Internet	3%
discovery.researcher.life	3%
jurnal.untag-sby.ac.id Internet	3%
PSB Academy (ACP eSolutions) on 2022-02-13 Submitted works	3%
Universitas Jenderal Soedirman on 2020-07-20 Submitted works	3%
School of Business and Management ITB on 2020-01-03 Submitted works	3%
journal.iain-samarinda.ac.id	3%
journal.uinsi.ac.id	3%



Higher Education Commission Pakistan on 2022-03-14 Submitted works	3%
Universitas Mercu Buana on 2022-03-14 Submitted works	3%
repository.unsri.ac.id	3%
sloap.org Internet	3%
Submitted works	3%
jurnal.feb-umi.id	3%
anton priyo nugroho. "DETERMINANT DISONANSI KOGNITIFNASABAH BANK Publication	3%
jurnalsyntaxadmiration.com	3%
Universitas Trunojoyo on 2024-06-27 Submitted works	3%
Universiti Sains Malaysia on 2014-11-10 Submitted works	3%
Universitas Muhammadiyah Surakarta on 2022-12-23 Submitted works	3%
Universitas Muhammadiyah Surakarta on 2022-12-23 Submitted works	3%



digilib.unkhair.ac.id	3%
ijahss.com	3%
Internet	
jurnal.ibik.ac.id	3%
Internet	0.0
Universitas Muhammadiyah Surakarta on 2022-12-23	20/
Submitted works	3%
ijsrm.net	2%
Internet	3%
joss.al-makkipublisher.com	294
Internet	3%
ijrrjournal.org	20/
Internet	3%
eprints.ubhara.ac.id	2%
Internet	3%
techniumscience.com	2%
Internet	3%
perpustakaan.pancabudi.ac.id	294
Internet	3%
m.moam.info	294
Internet	3%
ejournal.iainata.ac.id	00
Internet	3%



ojs.transpublika.com	3%
Internet	5 /0
ijsra.net	3%
Internet	0.0
Binus University International on 2013-06-12 Submitted works	3%
Universitas Negeri Jakarta on 2020-06-29 Submitted works	3%
Universitas Negeri Jakarta on 2020-06-29 Submitted works	3%
Universitas Negeri Jakarta on 2020-06-04 Submitted works	3%
pdfs.semanticscholar.org	3%
online-journal.unja.ac.id	3%
greenpub.org Internet	3%
conference.untag-sby.ac.id	3%
journal.laaroiba.ac.id	2%
UIN Sultan Maulana Hasanudin on 2023-11-01 Submitted works	2%



Universitas Muhammadiyah Surakarta on 2022-12-23 Submitted works	2%
debian.stiesia.ac.id	2%
Universitas Mercu Buana on 2018-02-27 Submitted works	2%
Universitas Mercu Buana on 2018-02-27 Submitted works	2%
Universitas Mercu Buana on 2018-03-03 Submitted works	2%
journals.segce.com	2%
repository.stei.ac.id	2%
President University on 2019-12-09 Submitted works	2%
eprints.iain-surakarta.ac.id	2%
<b>ji.unbari.ac.id</b> Internet	2%
ijict.iaescore.com Internet	2%
ejurnal.uniyos.ac.id	2%



Universiti Putra Malaysia on 2018-03-22 Submitted works	2%
<b>rjoas.com</b> Internet	2%
repository.president.ac.id	2%
ojs.unimal.ac.id	2%
knepublishing.com	2%
ejournal.uinsaid.ac.id	2%
ejournal.iainsurakarta.ac.id	2%
Universitas Hasanuddin on 2019-08-29 Submitted works	2%
President University on 2016-12-26 Submitted works	2%
President University on 2016-12-26 Submitted works	2%
President University on 2016-12-26 Submitted works	2%
President University on 2016-12-26 Submitted works	2%



President University on 2016-12-26 Submitted works	2%
sciencegate.app	2%
journal.accountingpointofview.id	2%
repository.umi.ac.id	2%
Minnesota State University, Mankato on 2020-05-04 Submitted works	2%
Universitas Brawijaya on 2020-05-19 Submitted works	2%
journal.proletargroup.org	2%
dspace.uii.ac.id	2%
eduvest.greenvest.co.id	2%
journal.stekom.ac.id	2%
Universitas Diponegoro on 2017-02-21 Submitted works	2%
Universitas Diponegoro on 2017-02-27 Submitted works	2%



Universitas Diponegoro on 2017-02-24 Submitted works	2%
Universitas Diponegoro on 2017-02-22 Submitted works	2%
jurnal.untagsmg.ac.id Internet	2%
eprints.kwikkiangie.ac.id	2%
bussman.gapenas-publisher.org	2%
journal.stieamkop.ac.id	2%
prosiding.uika-bogor.ac.id	2%
stieamkop.ac.id	2%
forum-vokasi.id Internet	2%
Kenya College of Accountancy University on 2014-09-29 Submitted works	2%
President University on 2022-05-31 Submitted works	2%
President University on 2020-01-06 Submitted works	2%



ojsicobuss.stiesia.ac.id	2%
Internet	2 /0
ijbmer.org	2%
Internet	∠ ⁄₀
himjournals.com	2%
Internet	270
jurnal.ipb.ac.id	2%
Internet	270
ijbmer.org	2%
Internet	270
himjournals.com	2%
Internet	270
University of Adelaide on 2016-11-26	2%
Submitted works	270
atlantis-press.com	2%
Internet	270
jp.feb.unsoed.ac.id	2%
Internet	2 /0
ejurnal.stie-trianandra.ac.id	2%
Internet	2 /٥
Universitas Negeri Jakarta on 2017-07-06	2%
Submitted works	∠ /o
iGroup on 2016-09-01	2%
Submitted works	∠ ⁄₀



Perbanas Institute on 2019-09-10 Submitted works	2%
journal.arimbi.or.id	2%
Universiti Teknologi MARA on 2015-06-14 Submitted works	2%
mirshus.moestopo.ac.id	2%
gsarpublishers.com Internet	2%
Universitas Muhammadiyah Tangerang on 2021-03-15 Submitted works	2%
journal.admi.or.id	2%
internationaljournalcorner.com	2%
repository.stiemahardhika.ac.id	2%
ijert.org Internet	2%
repository.its.ac.id	2%
ojs.stiami.ac.id	2%



karya.brin.go.id	2%
University Tun Hussein Onn Malaysia on 2017-12-04 Submitted works	2%
Universiti Selangor on 2016-08-22 Submitted works	2%
eudl.eu Internet	2%
Universitas Muria Kudus on 2017-09-19 Submitted works	2%
Universitas Muria Kudus on 2016-09-23 Submitted works	2%
STIE Perbanas Surabaya on 2023-02-10 Submitted works	2%
Asia Pacific University College of Technology and Innovation (UCTI) on 2021 Submitted works	2%
Lincoln University College on 2023-01-26 Submitted works	2%
e-journal.unmas.ac.id Internet	2%
<b>ijstm.inarah.co.id</b> Internet	1%
livrepository.liverpool.ac.uk	1%



UIN Syarif Hidayatullah Jakarta on 2018-07-17 Submitted works	1%
conference.ut.ac.id	1%
1library.net Internet	1%
siducat.org Internet	1%
abacademies.org	1%
Udayana University on 2023-01-17 Submitted works	1%
penerbitadm.pubmedia.id	1%
ecojoin.org Internet	1%
Institute of Graduate Studies, UiTM on 2016-09-26 Submitted works	1%
jurnal.amikom.ac.id Internet	1%
PSB Academy (ACP eSolutions) on 2018-06-15 Submitted works	1%
repository.iainbengkulu.ac.id	1%





talenta.usu.ac.id	1%
ejournal.unwaha.ac.id	1%
Kenyatta University on 2024-06-17 Submitted works	1%
vm36.upi.edu Internet	1%
journal-gabs.org Internet	1%
eproceeding.bbg.ac.id	1%
jurnal.uns.ac.id	1%
American College of the Middle East on 2024-01-10 Submitted works	1%
American College of the Middle East on 2023-12-18 Submitted works	1%
American College of the Middle East on 2022-11-23 Submitted works	1%
journal.sinergi.or.id	1%
Muh. Tahir, Murdifin Haming, Rusjdin, Jamaluddin Bijaang, Hisnol Jamali. "Or	1%



ummaspul.e-journal.id	1%
Universitas Muria Kudus on 2017-03-16 Submitted works	1%
Universitas Diponegoro on 2021-09-16 Submitted works	1%
umgeshic.umg.ac.id	1%
journal-litbang-rekarta.co.id	1%
attractivejournal.com Internet	1%
ieomsociety.org Internet	<1%
journal.cattleyadf.org Internet	<1%
ejournal.unis.ac.id	<1%
<b>ijsmr.in</b> Internet	<1%
Curtin University of Technology on 2014-06-02 Submitted works	<1%
eprints.eudl.eu	<1%



Academic Library Consortium on 2018-01-16 Submitted works	<1%
repository.unsoed.ac.id	<1%
jurnal.stkippgritulungagung.ac.id	<1%
e-journal.undikma.ac.id	<1%
article.sciencepublishinggroup.com	<1%
Universitas Jember on 2021-08-13 Submitted works	<1%
Universitas Jember on 2021-08-02 Submitted works	<1%
journal.iaimnumetrolampung.ac.id	<1%
bionursing.fikes.unsoed.ac.id	<1%
ijrss.org Internet	<1%
ijasre.net Internet	<1%