2

by Mardiana Andarwati 2

Submission date: 12-Jun-2023 05:31PM (UTC+0700) Submission ID: 2114411044 File name: 11Vol99No20.pdf (1.25M) Word count: 6939 Character count: 39656 © 2021 Little Lion Scientific

ISSN: 1992-8645

www.jatit.org



CONSTRUCTING THE NOVELTY OF SME COLLABORATION PARAMETER IN GAMIFICATION BASED ON "SILATURRAHMI" CULTURE

¹*FITRI MARISA, ²SHARIFAH SAKINAH SYED AHMAD, ³ZERATUL IZZAH MOHD YUSOH, ⁴MARDIANA ANDARWATI, ⁵NOVI DIAN NATHASIA, ⁶CHAULIAH FATMA PUTRI

1,6Widyagama University of Malang, Faculty of Engineering, Indonesia

^{1,2,3}Universiti Teknikal Malaysia Melaka, Faculty of Information and Communication Technology,

Malaysia

⁴University of Merdeka Malang, Faculty of Information Technology, Indonesia

⁵Universitas Nasional, Faculty of Communication Technology and Informatics, Indonesia

E-mail: ¹fitrimarisa@gmail.com, ²sakinah@utem.edu.my, ³zeratul@utem.edu.my, ⁴mardiana.andarwati@unmer.ac.id, ⁵ novidian@civitas.unas.ac.id, ⁶chauliah@widyagama.ac.id

ABSTRACT

Collaboration is one of the essential strategies to maintain Small Medium Enterprise (SME) in facing the global market. However, there has been no agreed formulation of a collaboration model as a benchmark in previous studies, including the parameters used to measure collaboration performance. Weak motivation to collaborate is also an actual problem faced by SMEs. On the one hand, culture is one of the roots of individual thought and behavior as an essential aspect that influen (3) the behavior of SME actors in running their business. Therefore, a culture-based SME collaboration model is proposed in the gamification platform to present a more adaptive model and increase collaboration motivation. This research is focused on building novelty parameters to measure collaboration performance as the primary basis for realizing collaboration gamification models. Based on the literature review, there are four principles of "silaturrahmi" culture that have similar characteristics with collaboration, including Relationship Building (X1), Reciprocal Sustainment (X2), Reciprocal Assistant (X3), and Active Support (X4). The test was started by collecting questionnaire data from 63 respondents who were the movers of SMEs. The theme of the question is about the influence of the four principles of silaturrahmi on collaboration. Data analysis was carried out using the linear regression method and all test requirements (validity, reliability, normality, linearity, heteroscedasticity) to measure the influence of the four principles of "silaturrahmi" (Variable X1, X2, X2, X4) on collaboration (Variable Y). The results show that four variables have met all test requirements for linear regression analysis, resulting in a significance value (sig.) < 0.05, t value > t table, the value of the regression coefficient (B) is positive. It means that the four variables have a positive effect on collaboration because all hypotheses are accepted. The four can be a parameter to measure collaboration performance with the proportion of the role of each variable that can be considered from the R-Square value. Thus, these four parameters can be used as the primary basis for building a collaboration gamification model as a reference for measuring collaboration. To implement the four parameters, they were included in the collaborative gamification mechanics material.

Keywords: Collaboration Parameters, Silaturrahmi Culture, Collaboration Gamification, SME

1. INTRODUCTION

The existence of Small Medium Enterprise (SME) is an essential element of the economy of developing countries[1],[2],[3],[4]. Some of the challenges must be solved in facing the global market in the era of disruption and technological

development [2],[5],[6],[7],[8]. One of the challenges is the low motivation in collaborating [9],[2]. Collaboration is essential for SMEs, considering its role in generating a sense of togetherness and ownership to positively contribute to the continuity of common goals in the business [10]. Several studies have been carried out, including

Journal of Theoretical and Applied Information Technology 31st October 2021. Vol.99. No 20

© 2021 Little Lion Scientific

ISSN:	1992-8645

www.jatit.org



creating the idea of symbiotic partnerships in the industry [11], creating a Local Open Innovation (LOI) model by facilitating activities related to collaborative innovation[12], involving collaboration in Enterprise Resource Planning and Supply chain activities and placing it as an essential element of their activities [13],[14] Research [9] has also criticized the existence of studies on collaboration that still lack interdisciplinary involvement, which causes its development to be limited. Meanwhile, research [15] initiated the concept of collaborative development involving culture.

Following the study [15], it can be proposed to involve one of the assimilated cultures in the collaboration model. It needs to be done considering that culture is one of the primary thoughts of individuals in thinking and behaving [10] and has been shown to influence the behavior of SME actors in managing their business [10], [2], [16]. There is a "Silaturrahmi" culture that has the characteristics of fostering a sense of togetherness and ownership [16]. "Silaturrahmi" is one of the cultures originating from Islam that aims to build positive relationships to strengthen a sense of brotherly affection and feelings of mutual help, respect, and trust [17], [18], [19], [20]. The principle of silaturrahmi is to expand one's relationship for collaboration based on the Islamic value of goodwill and fellowship and the ability to expand the bonds of friendship to strengthen brotherhood and mutual solidarity [21].

Therefore, "Silaturrahmi" can be adopted within the framework of SME collaboration, considering the principle of encouraging individuals to take the initiative to establish and maintain positive relationships with others on an ongoing basis which is following the principle of collaboration. Based on the literature review, 4 "Silaturrahmi" principles have similar characteristics with the collaboration principle, namely: Relationship Building, Reciprocal Sustainment, Reciprocal Assistant, and Active Support [22], [17], [23], [24], [18]. Meanwhile, few studies define and analyze the proper parameters to measure collaboration performance precisely [15]. Therefore, this study proposes that these 4 "Silaturrahmi" principles are assimilated into parameters to measure collaboration performance.

In answering the problem of the weak motivation of SME actors to collaborate, an approach that can generate motivation and increase retention in collaboration is needed. There is a gamification approach that is currently being developed. The gamification approach has become part of the lifestyle of today's society and aims to increase user participation and motivation [25], [26], [27], [28] and try to influence user behavior [29]. Gamification is the process of imitating a fun and even addictive gameplay atmosphere while players complete nongame tasks [25], [26]. Gamification seeks to bring together functionality and engagement to increase functionality, productivity, and satisfaction, create more experiences, drive behavior, and generate positive business impact [30]. Gamification has three main components consisting of Mechanics, Dynamics, Aesthetics where each of these components cannot be separated because the mechanical element (M) will create the dynamics (D) of the game and create an aesthetics atmosphere (A) for the feelings experienced by the players [30], [31], [32]. Therefore, this research is the initial stage that becomes the main foundation of a series of activities to build a collaboration model in the gamification platform. This research focuses on constructing collaboration parameters based on the "Silaturrahmi" culture to test collaboration performance, which will be implemented in the gamification mechanics of collaboration.

2. RESEARCH METHOD

Figure 1 illustrates the research methodology which is divided into 2 groups of activities, firstly determining the candidate parameters for collaboration and secondly, testing the candidate parameters with linear regression analysis.

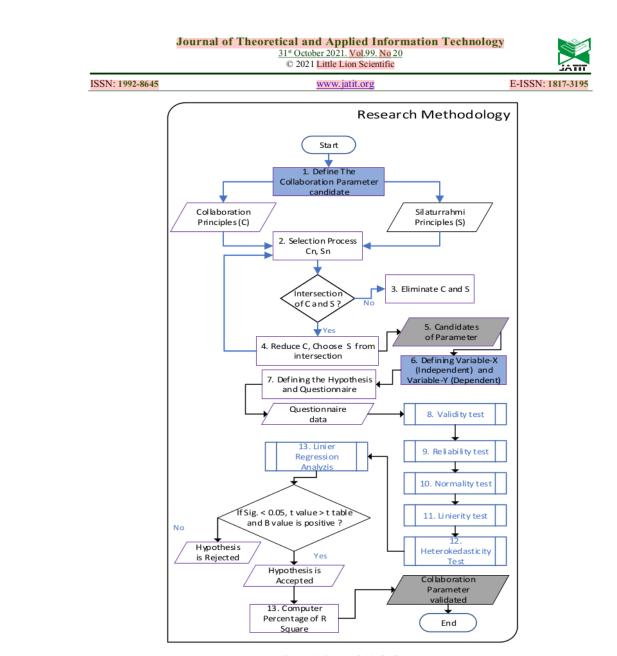


Figure 1. Research Methods

2.1 Defining The Collaboration Parameter Candidate

The research methodology (Fig. 1) begins with defining the parameters. The first step is to identify candidate collaboration parameters. There are collaboration principles, collaboration criteria [33], [34], [35] and silaturrahmi principles [24], [22], [17], [23], [18] which are involved to produce collaboration parameters. The detailed steps are as follows:

1. Define the principle of collaboration which consists of two groups: the principle of collaboration

(denoted C) and the principle of silaturrahmi (denoted S).

2. The selection process is carried out by looking for similarities in meaning based on the literature review, which focuses on the principle of "Silaturrahmi" as the observed principle.

3. Each principle is processed according to the following criteria:

 a) if there is a similarity/intersection between C and S, then C is reduced, and S is recorded as a candidate parameter, 31st October 2021, Vol.99, No 20 © 2021 Little Lion Scientific www.jatit.org

	JATT
E-ISSN:	1817-3195

b) if there is no intersection, then C or S is X parama eliminated. Size of the

ISSN: 1992-8645

described in more detail.

X parameters that affect Y in order based on the size of the effect.

3. RESULT AND DISCUSSION

3.1 The Parameter candidates Result

2.2 Validating The Collaboration Parameter This step determines these candidates to be the parameters of collaboration by selecting the selected candidates who influence collaboration. The test was carried out by defining hypotheses and questionnaire instruments aimed at respondents from SME practitioners who have at least five years of experience and are active in SME networks. The formulation of the hypothesis is to state how the candidate parameter (independent variable / X) has a significantly positive effect on collaboration (Dependent variable / Y).

The results of the candidate collaboration parameters

are prepared for the validation and weighting test phase, wherein the linear regression analysis phase is

The data were processed using the linear regression method [36], [37]-next, testing the validity and reliability of the data. The validity test is used to determine the level of accuracy in carrying out its function as a measuring instrument. In contrast, the reliability test is used to measure the level of accuracy, and the size of the measuring instrument can be trusted and relied on in the measurement process [36], [37]. After the validity and reliability values are generated, normality and linearity tests are carried out to see whether the data obtained from the sample are usually distributed. In contrast, the linearity test determines whether the relationship between variable X and variable Y is linear or not [36], [37]. The next step is a heteroscedasticity test that ensures that the linear regression model occurs when there is an inequality of variance from the residuals of one observation to another observation [36], [37].

Next, is to do a multiple linear analysis test on variables X and Y which aims to find out whether the X variable affects Y. There are requirements in the linear regression test:

- 1. Ensure that the questionnaire data has met the requirements of linear regression: validity, reliability, normality, linearity, and heteroscedasticity tests.
- 2. Perform linear regression analysis to test the hypothesis if the value of Sig. <0.05, t value > t table and regression coefficient (B) is positive, so X has a significant positive effect on Y (hypothesis is accepted), if it has no effect, the hypothesis is rejected.
- 3. If X affects Y, then proceed to find the magnitude of the effect of X on Y by looking for the correlation coefficient, then produce a sequence of

Based on the literature review, five principles of collaboration have been established that have been the basis for consideration for SMEs to collaborate [33], [35], [34] The principles of silaturrahmi have also been defined into four principles based on the study of Islamic laws, which are then assimilated into the culture of countries with a majority Muslim population [23], [18]. The two groups were taken from the slices to be used as a candidate for collaboration parameters. The method used is to examine the similarities of each principle to form an intersection resulting from the meeting of the two groups of principles. Suppose there is a similarity in the characteristics of each item from the two principles. It is recorded as a candidate parameter. Table 1 describes the collaboration principle, while Table 2 describes the silaturrahmi principle. Fig.2 describes the process and results of the intersection of the two groups of principles, and Table 3 describes the reference for each intersection of candidate collaboration parameters.

Table 1. Collaboration Principle

No	Name of	Definition	Ref.
	Principle		
1	The closeness	Considering the	[33]
	of relationship	relationship	
		closeness between	
		SMEs and their	
		partners	
2	Time of	Considering the	[33]
	Collaboration	length of time that	
		has been spent in	
		collaborating	
3	Positive	Considering the	[35]
	Dependency	stimulation of a	
		positive sense of	
		dependence to	
		achieve common	
		goals	
4	Social Activity	Considering how	[35]
		much SME activities	
		in socializing	
5	Group Activity	Consider how	[35]
		satisfied SMEs are	
		part of the group's	
		efforts to achieve	
		goals	

31st October 2021. Vol.99. No 20 © 2021 Little Lion Scientific



ISSN: 1992-8645

www.jatit.org

Iable 2. Suaturranmi Principle	Table 2.	Silaturrahmi Principle	
--------------------------------	----------	------------------------	--

No	Name of Principle	Definition	Literature
1	Active Support	consider how many active mutual support actions SME actors take in the collaborative process	[22], [17], [23], [24], [18]
2	Reciprocal Sustainment	Considering the strength of mutual protection between colleagues in the scope of collaboration	[22], [17], [23], [24], [18]
3	Reciprocal Assistance	Considering the strength of reciprocal assistance between colleagues in the scope of collaboration	[22], [17], [23], [24], [18]
4	Relationship Building	Considering the strength of relationship between colleagues within the scope of collaboration	[22], [17], [23], [24], [18]

ilaturrahmi Candidates Setting

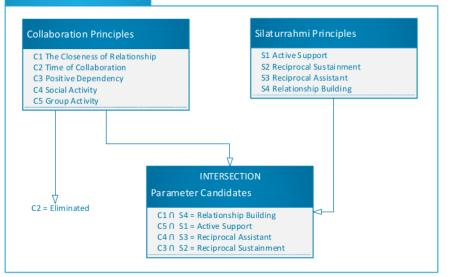


Figure 2. Process of Parameter Candidates Intersection

Table 3. Literature Review of Parameter Candidates Intersection

Collaboration	"Silaturrahmi"	Literature
Principles	Principles	
The Closenest	Relationship	[33],[22],
of Relationship	Building	[17], [23],
		[24], [18]
Positive	Reciprocal	[35],[22],
Dependency	Sustainment	[17], [23],
		[24], [18]
Social Activity	Reciprocal	[35],[22],
	Assistant	[17], [23],
		[24], [18]
Group Activity	Active Support	[35], [22],

Collaboration Principles	"Silaturrahmi" Principles	Literature
		[17], [23], [24][24], [18]

From the intersection results between the two groups of collaboration principles and the "Silaturrahmi" principle, the candidate parameters are determined according to the similarity of definitions. The principle of friendship is as follows: "relationship building" has similarities with "The closeness of relationship," "Reciprocal sustainability" has similarities with "Positive Dependency," "reciprocal assistant" has similarities

31st October 2021. Vol.99. No 20 © 2021 Little Lion Scientific



ISSN	ISSN: 1992-8645			www.jatit.org			E-ISSN: 1	E-ISSN: 1817-3195				
with	"Social	Activity"	and	"Active	Support"	has	H1:	Relationship	Building	(Variable-X1)	has	а

similarities with "Group Activity." A collaboration principle is eliminated, namely "Time of Collaboration," considering that it does not have a similar definition.

3.2 The Validated Collaboration Parameters

3.2.1 Hypothesis, Variable Operationalization and Sampling

Parameter candidates have been processed to the testing and validation stage to get validated collaboration parameters. The declared variables consist of 4 independent variables: X1 = Relationship Building, X2 = Reciprocal Sustainment, X3 = Reciprocal Assistant and X4 = Active Support, meanwhile, Dependent Variable Y = Collaboration. Definition and operational variables and are described in Figure 3 with 4 hypothesis statements as follows:

H1: Relationship Building (Variable-X1) has a significant positive effect on Collaboration (Variable-Y),

H2: Reciprocal (Variable-X2) Sustainment has a significant positive effect on Collaboration (Variable-Y),

H3: Reciprocal Assistant (Variable-X3) has a significant positive effect on Collaboration (Variable-Y),

H4: Active Support (Variable-X4) has a significant positive effect on Collaboration (Variable-Y).

In operational variables, indicators [33], [22], [17], [23], [24], [18], [35] have been described which are used to explore questionnaire data according to each candidate parameter.

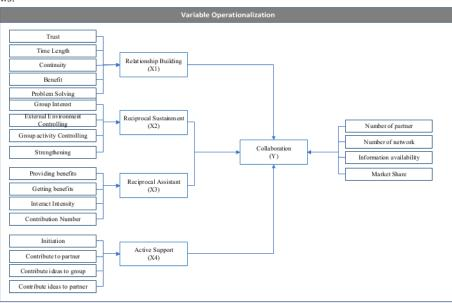


Figure 3 Variable Operationalization

The data obtained are in ordinal form, with a Likert scale measuring 5 answer choices with each score value, namely: 1 = Strongly Disagree, 2 = Disagree, 3 = Neutral, 4 = Agree and 5 = Strongly Agree [38], [39]. Determination of the sample using the formula Slovin [40], [41]

(1)

$$=\frac{1}{1+Ns^2}$$
,

n

where n = Sample Number, N = Population Number, e = Deviation standard. So, in 76 populations, 64 samples were produced as respondents.

3.2.2 Validity Test

Based on the validity test results on each question item in the questionnaire, a significant (2-tailed) value and an *r*-value (Pearson Correlation) have been produced, described in Table 2. Total sample (N = 64) with a significance of 5% where df = N-2, then the value of df = 64 - 2 = 62 and the degree of alpha = 0.05, therefore in the distribution table the value of r

Journal of Theoretical and Applied Information Technology 31* October 2021. Vol.99. No 20

© 2021 Little Lion Scientific



www.jatit.org

table = 0.246. Based on the validity test requirements that the questionnaire is considered valid if the value of sig < 0.05 and the value of Pearson Correlation > r table [42], [43], then the results of the validity test on each item of the questionnaire question have met the requirements and can be declared valid (Table 4).

Table 4 Validity Test Result					
Variable	Pearson	Sig.	Valid		
	Correlation	(2-	ity		
		tailed)			
X1 (Relationshi	p Building)				
X1.1	0.761	0.00	Valid		
(question-1)					
X1.2	0.717	0.00	Valid		
(question-2)					
X1.3	0.767	0.00	Valid		
(question-3)					
X1.4	0.709	0.00	Valid		
(question-4)					
X1.5	0.666	0.00	Valid		
(question-5)					
X2 (Reciprocal	Sustainment)				
X2.1	0.814	0.00	Valid		
(question-6)					
X2.2	0.775	0.00	Valid		
(question-7)					
X2.3	0.668	0.00	Valid		
(question-8)					
X2.4	0.722	0.00	Valid		
(question-9)					
X3 (Reciprocal	Assistant)				
X3.1 (question-	0.776	0.00	Valid		
10)					
X3.2	0.797	0.00	Valid		
(question-11)					
X3.3	0.760	0.00	Valid		
(question-12)					
X3.4	0.817	0.00	Valid		
(question-13)					
X4 (Active Sup	port)				
X4.1	0.799	0.00	Valid		
(question-14)					
X4.2	0.738	0.00	Valid		
(question-15)					
X4.3	0.782	0.00	Valid		
(question-16)					
X4.4	0.775	0.00	Valid		
(question-17)					
Y (Collaboratio	n)				
Y1 (question-	0.786	0.00	Valid		
18)					
Y2 (question-	0.806	0.00	Valid		
19)					
Y3 (question-	0.714	0.00	Valid		
20)		0.000			
Y4 (question-	0.750	0.00	Valid		
21)		0.00	, and		
2.)	I				

3.2.3 Reliability Test

This test uses the Cronbach Alpha reliability test to measure the stability and consistency of respondents in answering questions related to questions that are the dimensions of a variable and are arranged in a questionnaire form [42]. The reliability test can be carried out simultaneously on all questions. Based on the reliability test requirements that the questionnaire is considered reliable if the Cronbach Alpha value > 0.06 [42], then the reliability test results on the questionnaire have met the requirements so that it is declared reliable (Table 5).

E-ISSN: 1817-3195

Table 5. Reliability Tes	t Result
--------------------------	----------

Variable	Cronbach	Reliability
	Alpha	
X1 (Relationship	0.757	Reliable
Building)		
X2 (Reciprocal	0.729	Reliable
Sustainment)		
X3 (Reciprocal	0.786	Reliable
Assistant)		
X4 (Active Support)	0.760	Reliable
Y (Collaboration)	0.737	Reliable

3.2.4 Normality Test

This test has used the Kolmogorov Smirnov normality test, which assesses the data distribution in data group or variables that are normally distributed or not by testing whether the residual value of the regression is normally distributed or not. A good regression model has a customarily distributed residual value [43]. Based on the requirements of the normality test that the questionnaire is considered generally distributed if the significance value is > 0.05 [42], [43]. The normality test in this study resulted in a significance value of 0.200, and it can be stated that the research data were normally distributed.

3.2.5 Linierity Test

This study has conducted a linearity test aimed at testing whether the relationship between the independent variable (X) and the dependent variable (Y) is linearly significant [42], [43]. Based on the requirements of the linearity test, the variable X and variable Y are considered to have a significant linear relationship if the significance value is > 0.05, and the f value is < f table [42], [43]. Therefore, in the linearity test in this study, the four X variables have a significant linear relationship with the Y variable (Table 6).

31st October 2021. Vol.99. No 20 © 2021 Little Lion Scientific

ISSN: 1992-8645

		www.jatit.	E-ISSN: 1817-3195		
	Table	e 6. Linierity			
	Sig.	F	F Table	Linierity	
	0.166	1.563	(7;75) 2.20	Linier	
	0.224	1.493	(5;57) 2.37	Linier	
	0.74	2.140	(5;57) 2.37	Linier	
1	0.148	1.595	(8.54) 2.10	Linier	

X3 (Reciprocal

Variable

Assistant)

Support)

X4 (Active

3.2.6 Heterokedasticity Test

To investigate heteroscedasticity, the Glejser test was performed to see if there is an inequality of variance between the residual values of one observation and the residual value of another the observation in regression model. Homoscedasticity is defined as the assumption that the variance between the residual values of one observation and the residual value of another observation is constant. Heteroscedasticity occurs when the residual value of one observation differs from that of another. Heteroscedasticity and homoscedasticity should not be present in a good regression model. [42], [43]. The regression model does not have heteroscedasticity (homoscedasticity) if the value of Sig > 0.05 and the results of the Glejser test that have been carried out can be stated that in the tested regression model, there is no heteroscedasticity (homoscedasticity) (Table 7).

Relationship $X1 \rightarrow Y$ $X2 \rightarrow Y$ $X3 \rightarrow Y$

 $X4 \rightarrow Y$

Table 5.	Heterokedasticity Te:	st Result

Variable	Sig.	Heterokedasticity
X1	0.500	Homokedasticity
(Relationship		
Building)		
X2 (Reciprocal	0.552	Homokedasticity
Sustainment)		

3.2.7 Linier Regression Analysis

Heterokedasticity

Homokedasticity

Homokedasticity

Sig.

0.773

0.165

Based on the results of the linear regression requirements test and the classical assumption test that have been carried out, it can be concluded that the data to be analyzed has met all the requirements. The data is valid, reliable, normally distributed, the regression model has a linear relationship, and there is no heteroscedasticity. Next, the linear regression analysis process is carried out with the requirement that the variable X is considered to have a significant positive effect on the variable Y if the value of Sig < 0.05, t value > t table, and the coefficient regression value (B) is positive [42], [43]. The total sample (N = 64) with a significance of 5% where df = N-2, then the value of df = 64 - 2 = 62 and alpha degree = 0.05, and in the distribution table the value of r table = 0.246. Therefore, the results of the linear regression analysis test that has been carried out have fulfilled these requirements, and it can be stated that four X variables have a significantly positive effect on the Y variable so that all hypotheses are accepted (Table 7).

Table 7. Hypothesis Test Result

Hypothesis	Sig.	t value	(B)	Conclusion
H1- Relationship	0.005	2.882	0.331 (Positive)	H1 Accepted
Building (RB) affects				
Collaboration				
H2- Reciprocal	0.000	4.050	0.638 (Positive)	H2 Accepted
Sustainment (RS) affects				
Collaboration				
H3- Reciprocal Assistant	0.000	4.746	0.683 (Positive)	H3 Accepted
(RB) affects				
Collaboration				
H4- Active Support (AS)	0.000	6.230	0.661 (Positive)	H4 Accepted
affects Collaboration				_

Furthermore, to determine the magnitude of the influence of variable X on variable Y using a formula to find the coefficient with the formula (2):

$$R_{xn} = Beta_x \times Coeficient \times 100\%$$
(2).

The percentage value of the weight of the influence of each parameter described in Table 8. The results show that Active Support has the highest influence weight for collaboration, while the second place is Reciprocal Assistant, the third is Reciprocal Sustainment and the last is Relationship Building.

Journal of Theoretical and Applied Information Technology <u>31* October 2021. Vol.99. No 20</u> © 2021 Little Lion Scientific

ISSN: 1992-8645

www.jatit.org



Table 8. Coefficient Correlation Test Result

Beta	Coefficient	Weight
Value		
0.344	0.344	11.8
0.457	0.457	20.9
0.516	0.516	26.6
0.620	0.620	38.5
	Value 0.344 0.457 0.516	Value 0.344 0.344 0.457 0.457 0.516 0.516

3.3 Discussion

The linear regression analysis results produced four collaboration parameters: Relationship Building, Reciprocal Sustainment, Reciprocal Assistant, and Active Support. The results of this study can answer the importance of studies that build and develop a collaboration model suitable for SMEs [9],[15]. Specifically, the results of this study are the establishment of reference parameters for measuring collaboration performance adapted to the community's culture. For further research, the four parameters that have been built can be used as the primary material in the preparation of the collaboration model by implementing them in the collaborative gamification mechanics material.

From the results of linear regression analysis on candidate collaboration parameters, two important knowledges are discussed in this study. Active support has the highest weight value (38.5%), where this parameter is related to the active activities of players providing assistance to partners without having to be asked first, and closely related to the concern of each player for the progress of their partners, as well as the size of each active role each player takes the initiative to provide assistance for mutual progress [22], [17], [23], [24], [18], [35]. Therefore, more activities related to Active Support are recommended to improve collaboration performance.

While the smallest weight is the parameter "Relationship building" (11.8%) where this parameter relates to the closeness and strength of the relationship between collaboration partners [33], [22], [17], [23], [24], [18]. From the results of this test, it can be interpreted that there is a lack of awareness of building relationships between collaboration partners due to several things that still need to be studied in the future. However, what can be pursued in this research is to anticipate activities related to Relationship Building by prioritizing the convenience of establishing relationships with partners and providing information intrinsically and

extrinsically about the benefits of Relationship Building.

Based on the issues raised in this study, the collaboration parameters have been generated from the assimilation of "Silaturrahmi" culture and can be used to measure collaboration performance. Meanwhile, to increase motivation in collaborating, the parameters need to be implemented in a gamified system with a gamification approach by including them in the scenario of collaboration gamification mechanics. It is hoped that this research will produce a more attractive and adaptive collaboration model.

4. CONCLUSION

Based on the testing and analysis of the data from this study, it can be concluded that the "Silaturrahmi" culture can be assimilated into the SME collaboration model, considering that it has a relationship with collaboration characteristics. Four "Silaturrahmi" Principles that have been validated into collaboration parameters include: Relationship Building, Reciprocal Sustainment, Reciprocal Assistant and Active Support based on a series of tests and analysis of relevant data can be used as parameters to measure collaboration performance. The test results can also be seen as the weight of the influence of each parameter on collaboration. So that it can be used as a consideration to determine the priority of activities related to these four principles in supporting collaboration, and this condition is expected to optimize the results of collaboration performance. In order to optimize the performance of the resulting collaboration parameters, the four validated parameters are included as a reference for the direction of the collaboration gamification mechanics scenario.

This research has not explored how big the role of each parameter in building collaboration motivation. For this reason, an approach or method is needed that can be used as a criterion for measuring motivation more specifically and a method that can rank parameters based on motivation criteria. It is useful for developing activities in realizing increased motivation to collaborate so that it is more targeted. Respondents in this study were still limited to SME movers. For that, in future research, it is necessary to conduct experimental tests for SME respondents in general with a larger number of samples. This research is still being conducted in a developing country (Indonesia) based on the literature review. The collaboration parameters built can be tested in other developing countries or the wealth countries.

Journal of Theoretical and Applied Information Technology 31* October 2021. Vol.99. No 20

© 2021 Little Lion Scientific



www.jatit.org



ACKNOWLEDGMENT

All Authors grateful to support provided by Widyagama University of Malang, Indonesia, UTeM and Kemenristekdikbud Indonesia and all colleagues who have contributed for valuable directions and suggestions to strength this quality paper.

REFRENCES:

- Marisa, S. S. S. Ahmad, Z. I. M. Yusof, Fachrudin, and T. M. A. Aziz, "Segmentation model of customer lifetime value in Small and Medium Enterprise (SMEs) using K-Means Clustering and LRFM model," *Int. J. Integr. Eng.*, vol. 11, no. 3, pp. 169–180, 2019, doi: 10.30880/ijie.2019.11.03.018.
- [2] S. D. Bhoganadam, "A study on Issues and Challenges faced by SMEs: A Literature Review A STUDY ON ISSUES AND CHALLENGES FACED BY SME "S: A," *Res. J. SRNMC*, vol. 1, no. June, 2017,
 [3] nline]. Available: https://www.researchgate.net/publication/3 16595283_A_study_on_Issues_and_Challe nges_faced_by_SMEs_A_Literature_Revie w.
- [3] N. Yoshino and F. Taghizadeh-hesary, "Major Challenges Facing Small and Medium-sized Enterprises in Asia and Solutions for Mitigating Them," *ADBI Work. Pap. Ser.*, no. 564, 2016.
- [4] F. Marisa *et al.*, "Customer Maivation Analysis on Retail Business with Octalysis Gamification Framework," *J. Theor. Appl. Inf. Technol.*, vol. 99, no. 13, pp. 3264– 379, 2021.
- [5] M. R. Llave, "Business Intelligence and Analytics in Small and Medium-sized Enterprises: A Systematic Literature Review," in *Proceedia Computer Science*, 2017, vol. 121, pp. 194–205, doi: 10.1016/j.procs.2017.11.027.
- [6] J. Patricio, L. Axelsson, S. Blomé, and L. Rosado, "Enabling industrial symbiosis collaborations between SMEs from a regional perspective," *J. Clean. Prod.*, vol. 202, pp. 1120–1130, 2018, doi: 10.1016/j.jclepro.2018.07.230.
- [7] F. Marisa, S. S. S. Ahmad, Z. I. M. Yusof, T. M. Akhriza, R. K. Pandey, and W. Purnomowati, "The Analyze of Relationship between Revenue and Customer Payment Methods in Small

Medium Enterprise Based on Clustering K-Means," in *Journal of Physics: Conference Series*, 2021, no. Wcse, pp. 28–30, doi: 20.1088/1742-6596/1908/1/012021.

- [8] I. Istiadi, F. Rofii, A. Qustoniah, F. Marisa, and G. D. Putra, "Online Expert System for Consultation Services using a Mobile," J. Teknol., vol. 78, no. 6–3, pp. 41–46, 2016, [Online]. Available: https://journals.utm.my/index.php/jurnaltek nologi/article/view/8926.
- [9] P. Ajdari and K. Talebi, "The Effect of Networking Behavior on the Reduction of Innovation Obstacles to Small and Medium-Sized Enterprises," *Int. J. Acad. Res. Bus. Soc. Sci.*, vol. 5, no. 3, pp. 419– 432, 2015.
- [10] V. Benson and F. Filippaios, "The role of learning analytics in networking for business and leisure: A study of culture and gender 2 lifferences in social platform users," *Comput. Human Behav.*, vol. 92, pp. 613–624, 2019, doi: 3.1016/j.chb.2018.02.027.
- [11] J. Patricio, L. Axelsson, S. Blomé, and L. Rosado, "Enabling industrial symbiosis collaborations between SMEs from a regional perspective," *J. Clean. Prod.*, vol. 202, pp. 1120–1130, 2018, doi: 10.1016/j.jclepro.2018.07.230.
- [12] A. Leckel, S. Veilleux, and L. P. Dana, "Local Open Innovation: A means for public policy to increase collaboration for innovation in SMEs," *Technol. Forecast. Soc. Change*, vol. 153, no. December 2019, p. 119891, 2020, doi: 10.1016/j.techfore.2019.119891.
- [13] B. Shirazi, "Towards a sustainable interoperability in food industry small & medium networked enterprises: Distributed service-oriented enterprise resources planning," J. Clean. Prod., vol. 181, pp. 109–122, 2018, doi: 10.1016/j.jclepro.2018.01.118.
- [14] W. Wai, J. Ko, G. Liu, I. K. Ngugi, and C. Chapleo, "External supply chain flexibility and product innovation performance A study of small-and medium-sized UK-based manufacturers," *Eur. J. Mark.*, vol. 52, no. 9/10, 2018, doi: 10.1108/EJM-07-2017-13-66.
- [15] A. H. Gausdal, "Methods for Developing Innovative SME Networks," J. Knowl. Econ., vol. 6, no. 4, pp. 978–1000, 2015, doi: 10.1007/s13132-013-0169-0.

31st October 2021. Vol.99. No 20 © 2021 Little Lion Scientific



ISSN: 1992-8645 www.jatit.org [16] L. Johannsdottir and C. McInerney,

- [16] L. Johannsdottir and C. McInerney, "Developing and using a Five C framework for implementing environmental sustainability strategies: A case study of Nordic insurers," J. Clean. Prod., vol. 183, pp. 1252–1264, 2018, doi: 10.1016/j.jclepro.2018.02.007.
- [17] L. Y. Wasida, R. A. Kaunang, and F. K. Manoppo, "Silaturahmi (Gathering) Tradition of Muslim-Christian Families in Kampung Jawa Tondano," in *1st Annual Internatioal Conference on Social Sciences and Humanities (AICOSH 2019) Silaturahmi*, 2019, vol. 339, no. Aicosh, pp. 237–240, doi: 10.2991/aicosh-19.2019.53.
- [18] A. Warsino, "Tradisi Tahlilan Upaya Menyambung Silaturahmi," *Ri'ayah*, vol. 02, no. 02, pp. 69–79, 2017.
- [19] S. Fatimah, "SILATURRAHIM MENURUT HADIS NABI SAW. (Suatu Kajian Tahlili)," Makassar, 2017.
- [20] A. Darussalam, "WAWASAN HADIS TENTANG SILATURAHMI A.," J. Kaji. Ilmu Hadis, vol. 8, no. 2, pp. 116–132, 2017.
- [21] M. L. Roche *et al.*, "Adolescent girls' nutrition and prevention of anaemia: A school based multisectoral collaboration in Indonesia," *BMJ*, vol. 363, pp. 1–6, 2018, doi: 10.1136/bmj.k4541.
- [22] P. C. Seise, "LOCALIZED ISLAMIC CONCEPTS IN DIPLOMACY: THE EXAMPLE OF SILATURAHMI," in *Prosiding Seminar Inetrnasional*, 2020, pp. 21–27.
- [23] A. Rianti, A. E. Novenia, A. Christopher, D. Lestari, and E. K. Parassih, "Ketupat as traditional food of Indonesian culture," *J. Ethn. Foods*, vol. 5, no. 1, pp. 4–9, 2018, doi: 10.1016/j.jef.2018.01.001.
- [24] U. Hanik and A. Zahid, "DISPARITY OF SILATURRAHMI CULTURE AND NEW WAY OF SOCIETY ON," J. Asketik Agama dan Perubahan Sos., vol. 4, no. 2, 2020.
- [25] A. M. Toda, R. M. C. do Carmo, A. P. da Silva, I. I. Bittencourt, and S. Isotani, "An approach for planning and deploying gamification concepts with social networks within educational contexts," *Int. J. Inf. Manage.*, vol. 46, no. October 2018, pp. 294–303, 2019, doi: 10.1016/j.ijinfomgt.2018.10.001.
- [26] J. Kasurinen and A. Knutas, "Publication trends in gamification: A systematic

mapping study," *Comput. Sci. Rev.*, vol. 27, pp. 33–44, 2018, doi: 10.1016/j.cosrev.2017.10.003.

- [27] F. Marisa, S. S. Syed Ahmad, Z. I. Mohd Yusoh, A. L. Maukar, R. D. Marcus, and A. A. Widodo, "Evaluation of Student Core Drives on e-Learning during the Covid-19 with Octalysis Gamification Framework," *Int. J. Adv. Comput. Sci. Appl.*, vol. 11, no. 11, pp. 104–116, 2020, doi: 10.14569/IJACSA.2020.0111114.
- [28] F. Marisa, S. Sakinah, S. Ahmad, and Z. I. Mohd, "Analysis Of Relationship CLV with 8 Core Drives Using Clustering K-Means and Octalysis Gamification Framework," J. Theor. Appl. Inf. Technol., vol. 98, no. 20, pp. 3151–3164, 2020, [Online]. Available: http://www.jatit.org/volumes/Vol98No20/6 Vol98No20.pdf.
- [29] J. Koivisto and J. Hamari, "The rise of motivational information systems: A review of gamification research," *Int. J. Inf. Manage.*, vol. 45, no. October 2018, pp. 191–210, 2019, doi: 10.1016/j.ijinfomgt.2018.10.013.
- [30] G. Baptista and T. Oliveira, "Gamification and serious games: A literature metaanalysis and integrative model," *Comput. Human Behav.*, vol. 92, no. May 2018, pp. 306–315, 2019, doi: 10.1016/j.chb.2018.11.030.
- [31] J. Landsell and E. Hägglund, Towards a Gamification Framework: Limitations and opportunities when gamifying business
 [2] ocesses, 2016.
- [32] K. Robson, K. Plangger, J. H. Kietzmann, I. McCarthy, and L. Pitt, "Is it all a game? Understanding the principles of gamification," *Bus. Horiz.*, vol. 58, no. 4, pp. 411–420, 2015, doi: 10.1016/j.bushor.2015.03.006.
- [33] M. Fernández-Olmos and M. Ramírez-Alesón, "How internal and external factors influence the dynamics of SME technology collaboration networks over time," *Technovation*, vol. 64–65, no. July 2016, pp. 16–27, 2017, doi: 10.1016/j.technovation.2017.06.002.
- [34] G. S. Adornes and R. J. Muniz, "Collaborative technology and motivations: utilization, value and gamification," *Innov. Manag. Rev.*, vol. 16, no. 3, pp. 280–294, 2019, doi: 10.1108/inmr-04-2019-0056.
- [35] B. Morschheuser, A. Maedche, and D.

31st October 2021. Vol.99. No 20 © 2021 Little Lion Scientific www.jatit.org



Walter, "Designing Cooperative Gamification," in *Proceedingsbeitrag*, 2017, pp. 2410–2421, doi: 10.1145/2998181.2998272.

ISSN: 1992-8645

- [36] H. Hendarsjah, E. Susanto, B. R. Lies Sugianto, and T. H. Handoko, "Curvilinear relationship between intra-team trust and team innovation: the moderating role of task complexity," *J. Asia Bus. Stud.*, vol. 13, no. 3, pp. 472–487, 2019, doi: 10.1108/JABS-12-2016-0180.
- [37] H. Usman, N. Sobari, and L. E. Sari, "Sharia motivation in Muslim tourism definition, is it matter?," *J. Islam. Mark.*, vol. 10, no. 3, pp. 709–723, 2019, doi: 10.1108/JIMA-01-2018-0015.
- [38] P. Vonglao, "Application of fuzzy logic to improve the Likert scale to measure latent variables," *Kasetsart J. Soc. Sci.*, vol. 38, no. 3, pp. 337–344, 2017, doi: 10.1016/j.kjss.2017.01.002.
- [39] W. Liang, J. Zou, and Z. Yu, "Beyond User Self-Reported Likert Scale Ratings: A Comparison Model for Automatic Dialog Evaluation," ACL J., pp. 1363–1374, 2020, doi: 10.18653/v1/2020.acl-main.126.
- [40] J. Jufrizen, D. K. Gultom, S. A. Sitorus, M. Sari, and M. I. Nasution, "the Effect of Organizational Culture and Islamic Work Ethic on Permanent Lecturers' Job Satisfaction, Organizational Commitment and Work Performance," in *Proceeding 1st International Conference of Economic Studies (ICOES) 2018*, 2018, no. 1999, pp. 179–186, doi: 10.31227/osf.io/mq2xz.
- [41] I. Idris, "Exploring organizational culture, quality assurance, and performance in higher education," *Manag. Econ. J.*, vol. 3, no. 2, p. 166, 2019, doi: 10.18860/mecj.v3i2.7529.
- [42] N. Matloff, "Statistical Regression and Classification," *Stat. Regres. Classif.*, 2017, doi: 10.1201/9781315119588.
- [43] T. Z. Keith, Multiple regression and beyond: An introduction to multiple regression and structural equation modeling. 2019.

		<u>31* October 2021. Vol.99. No 20</u> © 2021 Little Lion Scientific			
ISSN: 1992-8645		www.jatit.org		E-ISSN: 1817-31	
			Variable	Indicator Source	
Appendices			Collaboration	1) Number of partners [33], [22]	
			(Y)	/ Increased number of [17], [23], partners [24], [18]	
Appendix 1.	Operationalization of	f Variable		2) Number of network	
Variable	Indicator	Source		/ Network upgrade	
Relationship	1).Trust / Strong trust	[33], [22],		3).Information	
Building (X1)	with partners	[17], [23],		availability / Improved information	
	2).Time Length / The length of time to	[24], [18],		availability	
	collaborate			4) Market Share /	
	3).Continuity			Increase in market	
	4).Benefit / Benefit			share	
	from each other				
	5).Problem Solving / Solving problems			struments of Collaboration Paramete	
	together		with Five Scale	e of Answer.	
Reciprocal	1).Group Interest /	[33].[22],	Variable	Question	
Sustainment	Play an active role in	[17], [23],	Relationship	1.In collaborating, trust in	
(X2)	group interests 2).External	[24], [18]	Building (X1)	partners is the central aspect.	
	Environment			2. The length of time in	
	Controlling/ Take an			collaborating determines the strength of the cooperation.	
	active role in			3.Continuity of cooperation with	
	monitoring the external environment			partners is one of the guarantees	
	that affects group			for successful collaboration.	
	interests			4.One of the goals of collaborating is wanting to take	
	3).Group activity			advantage of each other.	
	Controlling/ Actively			5.The purpose of the	
	controlling group programs			collaboration is to solve common	
	4).Strengthening/		Reciprocal	problems 1.One of the tangible forms of	
	Strengthening each		Sustainment	mutual care in collaborative	
Desimness	other	[22] [22]	(X2)	activities is to play an active role	
Reciprocal Assistant (X3)	1) Providing benefits / The number of	[33], [22], [17], [23],		in carrying out group interests.	
(10)	benefits	[24], [18]		2.One of the tangible forms of mutual care in collaborative	
	2) Getting benefits			activities is to play an active role	
	3) Interact Intensity			in monitoring the external	
	4).Contribution Number / The number			environment that can affect the	
	of contributions to			interests of the group.	
	solving partner			3.To keep each other in collaboration, each individual	
	problems and team			needs to actively control the	
Active Support	program problems 1) Initiation / Number	[33],[22],		development of the joint program	
(X4)	of aid initiatives	[17], [23],		that is being implemented. 4.One of the tangible forms of	
()	2) Contribute to	[24], [18]		mutual care in collaboration is the	
	partner / The number			commitment to mutually	
	of roles to partner needs			reinforcing one another.	
	3) Contribute ideas to		Reciprocal	1.One of the tangible	
	group / The intensity		Assistant (X3)	manifestations of mutual assistance activities is the many	
	of giving ideas for			benefits in the form of ideas and	
	group programs			solutions. To partners and teams.	
	4) Contribute ideas to			2.One of the tangible	
	partners / The			manifestations of successful	
	intensity of giving			collaboration is the many benefits that each individual feels in ideas	
	ideas to partners			and solutions during the	

Journal of Theoretical and Applied Information Technology <u>31* October 2021. Vol.99. No 20</u> © 2021 Little Lion Scientific



www.jatit.org

ISSN: 1992-864	5	www.jatit.org
Variable	Question	-
	collaboration. 3.One of the tangible manifestations of efforts to help each other is with the intensity of interaction / socializing in the team. 4.One of the tangible manifestations of mutual assistance activities is to contribute to solving problems experienced by partners and	-
Active	problems from joint programs. 1.One form of providing active	
Support (X4)	support in collaborating is the many initiatives that offer	
	assistance to partners and teams. 2.One form of providing active	
	support in collaborating is that the number of roles/contributions to	
	partners does not have to benefit themselves.	
	3.One form of providing active support in collaborating is to	
	provide many ideas for group needs.	
	4.One form of providing active	
	support in collaborating is to provide many ideas for partners'	
	needs even though it does not have to benefit themselves.	
Collaboration	1.The success of collaboration	-
(Y)	can be determined by increasing the number of partners.	
	2.Collaboration success can be	
	determined by increasing the	
	number of collaboration networks 3.The success of collaboration	
	can be determined by increasing	
	the availability of information for	
	SME actors. 4.The success of collaboration	
	can be determined by increasing	
	the number of market shares.	

ORIGINALITY REPOR	۲				
10%	1	2%	13%	8%	
SIMILARITY INDI	EX IN	TERNET SOURCES	PUBLICATIONS	STUDENT P	APERS
PRIMARY SOURCES					
1 Subr		o Universita	as Internatio	nal Batam	4
	rnal.aka	akom.ac.id			2
\prec	nloads. t Source	hindawi.cor	n		2
	ai.org t Source				2

Exclude quotes Off

Exclude bibliography On

Exclude matches < 2%