The Performance of Bee Wax Propolis Inhibitor on the Ductile Cast Iron (DCI) in Saline and Acidic Environment

by Agus Suprapto

Submission date: 30-Mar-2023 01:46PM (UTC+0700)

Submission ID: 2050766790

File name: n_C.1.c._1._d._IREMOS_Vol_12_N_3_June_2019_Femiana_Gapsari.pdf (978.03K)

Word count: 3673

Character count: 18824



International Review on Modelling and Simulations (IREMOS)

INFORMATION

For Readers
 For Authors
 Ear Readersers

FONT SIZE A A

USER

Hast sted reces Scopus HISTON CONTRACTOR ASSESS Contracted basers

An Application of Grey Wolf Optimizer for Softense Contributed Economic Emission Dissisted Histories II. Mee Song et al. 2173 verwp since. 2014– 10-11

Modelins and Control of Contonied Cycle Gas Serbines Usino Rower(s and Vaurues's Models Pf. All et al. 1693 serves since: 2013-06-30

Active Clamp Zero Voltage

HOME	PRAJSE WORT	HY PROOF	ANOUT	LOGIN	REGISTER	PWF 0
JERARY	CURRENT	ARCHEVES	ANN	DUNCEMENTS	OTHER 101	HINALS
Difference (DA)	CO. SECURIOR STATE	COMMERCIAL PROPERTY.	the section	Company of the last		

Home > Archives > Vol 12, No 3 (2019)

Vol 12, No 3 (2019)

3 Open Access € Subscription or Fee Access

Table of Contents

Articles

Aiticios	
rtiositals Autumetic Keclesishment System, Under, Sorue, Demand, a Proaction Phieritz, Managarrant Euley, of Reulesishtrant Certers Sara Jebbor, Raddinanse Chinet, Abdellatif A Afla	130-144
Verification of Infinite Loops' Absence in Event-B Models	tor &
Abdessamad Jarrar, Abderrahim Alt Wakrime, Youssef Bolouki	145-151
Madellins and Cultimization Technolous for Maintenance Systems Using Simulation Le Systematic Liberature Review Yassino Baggat, Mohammad El Hammourni	152-162
The Performance of Non-West Propolits Inhibitor on the Dyctile Cost Jour (DCI) in Solite and Acidic Environment Ferniane Gapsari, Restone Wijaya, Andaka Andaka, Agus Suprapito	tor 🔒 163-167
Heuristic va Metaheuristic Method: Imususement of Socoled Fingerunist Identification in IaT Dendoss Guruh Risier Shelik, Edi Jaya Kissuma, Safira Nuraisha, Pulung Kurtantio Andron	168-175
A Novel Hybrid Hethod for Generalized Thresholds-Bened Multiple Faulta Defaultion and Localization in 1945H Orbita Saids then Silmen Lachhalt, Manel Bourapaoui, Houde Ben Attia	176-187
Sethoni Design of Suservisors East: Telerant Control for Wind Turbine Generator System Diseased II. Recincil II. Katharin Judiawati, Ali Masyata, Bambang Lelono Walliambro	199-195



The Performance of Bee Wax Propolis Inhibitor on the Ductile Cast Iron (DCI) in Saline and Acidic Environment

Femiana Gapsari¹, Hastono Wijaya¹, Andoko², Agus Suprapto³

Abstract – The Bee Wax Propolis (BWP) has an inhibition effect on the corrosion of Ductile Casting Iron (DCI). This effect has been observed in 3.5% NaCl and 1M H_2SO_4 solution. FTIR spectroscopy, HPLC, and electrochemical measurement have been used to examine the performance of BWP. The inhibition efficiency increases with the addition of BWP inhibitor both in 3.5% NaCl and 1M H_2SO_4 solution. Electrochemical studies have revealed that the BWP has acted as a mixed- type inhibitor. The surface morphologies of the DCI specimens have been observed by optical microscopy. Based on polarization method, the inhibition efficiency of BWP in 3.5% NaCl and 1M H_2SO_4 solution are 99.97% and 49.82%, respectively. The EIS test has also showed that the inhibition efficiency of BWP in 3.5% NaCl and 1M H_2SO_4 solution is 79.37% and 22.3%, respectively. Copyright © 2019 Praise Worthy Prize S.r.l. - All rights reserved.

Keywords: BWP, Corrosion, DCI, Inhibition, Mixed Type Inhibitor

Nomenclature

Corrosion rate, [mmpy] CRprrosion potential, [V] E_{corr} Corrosion current density of absence inhbitor, I_{corr} [A/cm²] Corrosion current density of presence inhbitor, $I_{corr(i)}$ $[A/cm^2]$ ΙE Inhibition efficiency, [%] Temperature, [K] Ва Cathodic tafel slopes, [V/dec] Anodictafel slopes, [V/dec] ASTM The American Society for Testing and Materials ads Adsorption NaCl Sodium Chloride Capacitance double layer Cdl CE Counter Electrode 2CI Fuctile Cast Iron FEI Field Electron and Ion FTIR Fourier Transform Infrared H₂SO₄ Sulphuric Acid OCP Open Circuit Potential The charge transfer resistance of the specimens R_{Ct} immersed in the solution without inhibitor $R_{Ct(i)}$ Charge transfer resistance of the solution containing an inhibitor RE Reference Electrode

I. Introduction

Optical Microscope

Working Electrode

OM

WE.

Ductile Cast Iron (DCI) is a ferrous metal, which is in the group with cast iron [1]. DCI is also well known as nodular cast iron [2]. DCI has strong and ductile properties and a good machinability. Its carbon structure is nodular graphite which is formed by the addition of Mg and Ce. The addition of Mg and Ce can decrease the sulfur content cast iron. In addition, the high content of those alloys can change the graphite shape to a nodular shape. However, if its percentage is low, graphite will have flake shape. Si also plays a role as graphite stabilizer in the formation of graphite shape in DCI.

Another factor that affects the formation of DCI is carbon equivalent (CE); it is the percentage value of carbon, silicon, and phosphor (%C+1/3(%Si+%P) [1].

DCI has superior properties 4 or design and manufacture compared to steel. Gears, camshafts, connecting roads, crankshafts, front wheel spindle supports and truck axles are some of the application areas of ductile iron in automotive industry [3]. As known, these machine parts and many others are often subjected to fluctuating loads in service [2]. Corrosion behavior of metals in aqueous solutions is usually caused by dissolved salt and oxygen [4]. The characteristic of cast iron corrosion is strongly influenced by two anions. Both of them are chloride and sulfate ions [5]. Cast Iron in sulfuric acid is more corrosive at room temperature than at higher temperatures. The low corrosion rate often found for cast iron in hot concentrated sulphuric acid is due to a passivation of the cast iron [6]. The corrosion resistance of DCI is formed with the formation of the passive layer from silica oxide on the metal surface.

Some studies control corrosion in DCI by using inhibitors. Some of the inhibitors that have been used are ethanolamines [7], [8], NaNO₂ [8]. Previous studies have discussed that the inhibitor used in DCI are inorganic and mixed inhibitors. For this reason, this research has tried to use BWP extract as a corrosion inhibitor of DCI metal.

The application of organic inhibitor is well known for

Copyright © 2019 Praise Worthy Prize S.r.l. - All rights reserved

https://doi.org/10.15866/iremos.v12i3.17085

protecting the metal from corrosion. The previous studies have shown that Bee Wax Propolis (BWP) has a good performance as an inhibitor whether in acid (sulfur and hydrochloric acid), seawater (3.5% NaCl) anenvironment [9]-[13]. Another name of Bee wax is Cera Flava (CF).

This inhibitor is produced from the waste of honeybee comb, which has a wax contain. There is still lack of study that uses bee wax propolis as a corrosion inhibitor.

Hence, it is proposed to observe the inhibition of BWP extract in the NaCl and H₂SO₄ solution for protecting DCI from corrosion.

Section II describes the materials and the methods of how the preparation of DCI has been used. The characteristics, the identification of BWP and the parameter of corrosion test with electrochemical method have been used. Section III provides the results, the discussion of the study, the correlation among the tests conducted and the supporting data of the study. Next, Conclusion of the study is presented in Section IV.

II. Materials and Method

II.1. Materials

The DCI specimen is the result of the casting process. The chemical composition of DCI is presented in Table I. The dimension of cylinder specimen is 4.55 cm in length with the diameter of 0.63 cm. The specimens have been mounted and then covered using epoxy resin, with an uncovered area of 1 cm² as exposed area. Before they have been tested, the specimen surfaces have been polished using SiC paper grade 400 to 2000.

II.2. Inhibitor Characterization

The inhibitor characterization is based on the previous study. BWP has been extracted according to the liquid-liquid method. The chemical grafting of bee wax propolis has been characterized by Fourier Transform Infra-Red (FTIR, Shimadzu IR Prestige -21) spectroscopy and High Performance Liquid Chromatography (HPLC). From the FTIR and HPLC characterization, it is shown that the BWP inhibitor has O-H aromatic functional group (flavonoid) and quercetin compound [9].

II.3. Electrochemical and Corrosion Tests

ASTM G-31 standard has been used as the reference method for this measurement. One batch of NaCl 3.5%wt. and 1M $\rm\,H_2SO_4$ solution and other batches adding inhibitor BWP 2000 ppm have been prepared.

The concentration of bee wax propolis inhibitor of 2000 ppm based on previous studies [9]-[14] has been chosen. The best efficiency of BWP inhibitor has been achieved at a concentration of 2000 ppm. The

electrochemical test has been done at room temperature 298 K. The electrochemical properties have been considered by potentiodynamic polarization test and electrochemical impedance spectroscopy (EIS) using Autolab PGSTAT 128N. A three-electrode cell has been used for electrochemical megarrement which consists of the as- prepared specimen, platinum rod and Ag/AgCl (KCl 3M) electrode as working electrode (WE), a counter electrode (CE), and a reference electrode (RE), respectively. The test has been recorded after immersion for 30 minutes. Then, the polarization curve has been plotted by sweeping the app d potential from -1V to +1V with respect to OCP at a scan rate of 0.001 V/s. The inhibition efficiency can be calculated with Equation (1) [9], [15], [16]:

$$IE \, (\%) \, = \frac{I_{corr} - I_{corr(i)}}{I_{corr}} \times \, 100 \eqno(1)$$

where I_{corr} is corrosion current density in blank solution (i.e 3.5% NaCl and 1M H₂SO₄) and $I_{corr(i)}$ iscurrent density in 3.5%wt. NaCl and 1M H₂SO₄ solutions with inhibitor addition. The EIS tests have been carried out in the frequency range of 1000 to 1 Hz with AC amplitude of 15 mV at OCP. Then the inhibition efficiency has been calculated as follows [4], [17]:

$$IE(\%) = \frac{R_{ct(i)} - R_{ct}}{R_{ct(i)}} \times 100$$
 (2)

Here, R_{ct} is the charge transfer resistance of the specimens immersed in the solution without inhibitor, and $R_{ct(i)}$ is charge transfer resistance of the solution containing an inhibitor.

II.4. Optical Microscopy (OM)

Surface specimens have been analyzed using OM. All specimens have been immersed in 3.5%wt.NaCl and 1M $\rm H_2SO_4$ solutions. Magnification is taken at 400×. The lenses used are Tamron SD macro lens.

III. Result and Discussion

III.1. Potentiodynamic Polarization Measurement

Fig. 1 shows the potentiodynamic polarization curve of specimens tested in 3.5%wt. NaCl and 1 M H₂SO₄ solution. The curve with black color is the specimen without inhibitor, while the curve with the red color is a specimen with inhibitor. The electrochemical parameters obtained from polarization curves are presented in Table II. Based on the previous study, it is known that the optimum BWP addition at 2000 ppm ol 204SS [9]-[11], API 65X L [12] in various solutions. The polarization curves obtained have been extrapolated to calculate corrosion parameters such as I_{corr} , E_{corr} , $β_a$, and $β_c$ [18].

The corrosion rate of blank specimen in sulfuric acid solution is greater than in sodium chloride.

Copyright © 2019 Praise Worthy Prize S.r.l. - All rights reserved

International Review on Modelling and Simulations, Vol. 12, N. 3

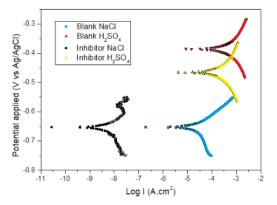


Fig. 1. Polarization curve of the DCI

TABLE II SPECIMENS POLARIZATION PARAMETERS

Media	System	βa (V/dec)	βc (V/dec)	$E_{corr}(V)$	I _{corr} (A/cm ²)	Corrosion rate (mm/year	IE (%)
NaCl	Blank	0.258	0.086	-0.652	4.22×10 ⁻⁵	0.4703	0
3.5%	Inhibitor 2000ppm	-0.645	0.072	-0.653	1.15×10 ⁻⁸	0.00013	99.97
H SO	Blank	0.728	0.657	-0.466	1.15×10 ⁻³	16.85	0
H ₂ SO ₄ 1M	Inhibitor 2000ppm	0.092	0.081	-0.386	3.88×10 ⁻⁴	4.32	74.36

The E_{corr} of blank specimen that has been immersed in 3.5% NaCl is about -0.652 V vs. Ag/AgCl with a corrosion current density (I_{corr}) of about 4.22×10⁻⁵ A/cm².

It is seen that the Ecorr values do not change much within inhibitor addition of 2000 ppm; the average value is -0.6525 V. In addition, it is also observed that with the present of inhibitor the curve shifts to lower Icorr (1.15×10⁻⁸A/cm²). Both anodic and cathodic Tafel slopes have changed by incorporation of BWP inhibitor to the system. In the cases of the βc and βa values, their absolute value of βa , larger than βc (Table II), suggests that the anode is more polarized. This is due to type other BWP inhibitor, which acts like kind of mixed type inhibitor [9]. The performance of BWP inhibitor for protection DCI in 1M H2SO4 is also observed. DCI corrosion rate in 1M H2SO4 solution is greater than in 3.5% NaCl solution. Fig. 1 shows that the addition of BWP to the blank solutions (1M H₂SO₄) causes the corrosion potential (E_{corr}) shifts in a positive direction as shown in Table II. Electrons in solutions polarize DCI to the anode. The negative molecule of quercetine (the main compound of BWP) [9] causes the reduction of the current density of the oxidation process, so, the density of corrosion current (I_{corr}) decreases. Tafel plots in H₂SO₄ show the similar trend with the plot in NaCl media. The E_{corr} values shift to potentials that are more positive from -0.466 V to -0.388 V, with a remarkable decrease of I_{corr} (7.58×10⁻⁴A/cm²). The noble shift of E_{corr} accompanying with the decrease of I_{corr} , suggests that BWP inhibitor can form the protective layer over the DCI. The βc and βa values are similar to each other $(\beta c=0.154 \text{ V/dec})$ and $\beta a=0.202 \text{ V/dec}$, but the value of βa is larger. This evidence shows the same condition with the measurement in NaCl solution. Table II also shows the percentage inhibition efficiency (IE) values. It is seen that adding of BWP inhibitor, the IE values increase dramatically. In previous studies, the BWP inhibitor would form physical adsorption on the surface of tested specimen [9]-[11]. In the NaCl environment, the interaction molecule of BWP just involves Cl⁻ anions, which have positively charged with the metal surface via electrostatic interaction at the metal or electrolyte interface [19]. Meanwhile in an acidic environment, in this case, in H₂SO₄ solution, the π- electron interaction from protonated species is not stable enough [20].

Therefore, the IE of BWP in the saline environment (99.97%) is higher than in the acidic one (74.36%). The adsorption process of molecules in quercetin can form a protective layer and it is a type of physical adsorption [9], [10]. The molecules in the inhibitor are physically bounded to a metal surface molecule. This type of adsorption is multilayer, since each molecule forms a layer above the previous layer, with the coating suitable for the inhibitor concentration.

IV. EIS Measurement

The corrosion behavior of DCI in the saline and acidic solution in absence of the BWP inhibitor has also been investigated by EIS. The Nyquist curve is shown in Fig. 2 and Table III. 3 e EIS results have been simulated using the Randles equivalent circuit shown in Fig. 3. The circuit consists of the solution resistance (Rs), the chargetransfer resistance (Rct) and the capacitance double layer (Cdl). It is clear that the addition of the inhibitor has caused a change in the impedance of the DCI. The impedance of the inhibited DCI increases with respect to the addition of the inhibitor; this indicates that IE also increases (79.37% and 22.37%). The IE values obtained from EIS measurements have a good agreement with polarization results. The Nyquist semicircles have not been perfect; the diameter of the capacitive loop in the form of a depressed semicircle (Fig. 2) indicates that the metal has a layer packed on the surface.

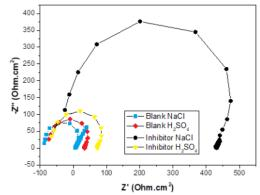


Fig. 2. Nyquist curve of DCI

Copyright © 2019 Praise Worthy Prize S x 1. - All rights reserved

International Review on Modelling and Simulations, Vol. 12, N. 3

TABLE III EIS PARAMETERS OF SPECIMENS

LIG I ARAMETERS OF SPECIMENS					
Media	System	Cdl (nF) Rs (f	2) Rct (Ω)	IE (%)	
	Blank	6.206 -78.08	3 85.891	0	
NaCl 3.5%	Inhibitor 2000 ppm	1.2335 21.75	5 416.4	79.37	
	Blank	4.7301 -63.88	32 99.204	0	
1 M H ₂ SO ₄	Inhibitor 2000	3.5967 25.17	2 127.8	22.38	

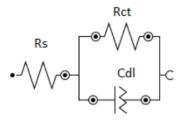



Fig. 3. Equivalent circuit model used for the EIS measurements

The diameter of the semicircles has increased with the addition of inhibitor and the *Rct* value has done, too. A large *Rct* assigns that the corrosion occurs in the slay process. The decrease of *Cdl* values is caused by the adsorption of the inhibitor molecules at the metal or solution interface increase [21].

V. OM Result

The effect of adding inhibitor into corrosion system is investigated by an optical microscope (OM). Figs. 4(b) and (d) show that the DCI surfaces have been damaged when immersed in the 3.5 % NaCl and 1M $\rm H_2SO_4$ without adding inhibitor. The metal is dissolute in the corrosive solution. In Figs. 4(c) and (e), it is indicated that the dissolution of the DCI has been reduced and the DCI's surfaces have smoother appearing. It is seen that corrosion is higher than on other specimens' surface on DCI in $\rm H_2SO_4$ without inhibitor. This is caused by the absorption of inhibitor molecules on the metal surface.

SpecimentH₂SO₄solution is darker compared to NaCl solution. This indicates that H₂SO₄ is more aggressive than NaCl. Surface analysis by OM has been in good agreement with the polarization and EIS techniques.



Figs 4. Topographies from DCI surface before immersion (a), without (b) and with (c) BWP inhibitor in 3.5%wt.NaCl, without (d) and with (e) BWP inhibitor in 1M H₂SO₄ in 200× zoom

VI. Conclusion

In this work, the corrosion inhibition performance of Bee Wax Propolis (BWP) extracts immersed in 3.5% NaCl and 1M H₂SO₄ solution have been investigated.

The BWP shows a good corrosion inhibitor for DCI in 3.5% NaCl. However, the performance of BWP inhibitor in sulphuric acid environment does not seem to work well. Polarization studies reveal that BWP also acts as a mixed-type inhibitor in DCI. The EIS study also has the same agreement with a polarization, which confirms that there is a formation of a protective layer on the DCI. The figure of OM supports the result of EIS and polarization measurement.

References

- D. Peckner, I. M. Beirnstein, Handbook of Ductile Cast Iron, McGraw-Hill, New York, 1977.
- [2] M. A. Ali, Corrosion behaviour of ductile cast iron. Malaysia: Thesis Universiti Teknologi Malaysia, 2009.
- A. J. Sedriks, Corrosion of Cast Iron, Wiley, New York, 1996.
- [4] M. May, Corrosion behavior of mild steel immersed in different concentrations of NaCl solutions, *Journal of Sebha University-*(Pure and Applied Sciences)-Vol.15 (1), 2016.
- [5] R. Mehra, A. Soni, Cast iron deterioration with time in various aqueous salt solutions, *Bulletin of Materials Science*, Vol. 25, pp. 53-58, 2002.
- [6] E. Maahn, Corrosion of cast iron in concentrated sulphuric acid under potentiostatic conditions *British Corrosion Journal*, Vol. 1 (9), pp. 351-354, 1966.
- [7] K. T. Kim, H. Y. Chang, B. T. Lim, H. B. Park, Y. S. Kim, Effect of Ethanolamines on Corrosion Inhibition of Ductile Cast Iron in Nitrite Containing Solutions. Corrosion Science and Technology., Vol. 15, pp. 171-181, 2016.
- [8] K. T. Kim, H. Y. Chang, B. T. Lim, H. B. Park, Y. S. Kim, Corrosion Inhibiting Mechanism of Nitrite Ion on the Passivation of Carbon Steel and Ductile Cast Ironfor Nuclear Power Plants, Advances in Materials Science and Engineering, 408138, pp. 1-16, 2015.
- [9] F. Gapsari, R. Soenoko, A. Suprapto, W.Suprapto, Bee Wax Propolis Extract as Eco-friendly Corrosion Inhibitor for 304SS in Sulfuric acid, *International Journal of Corrosion.*, 567202, pp. 1-10, 2015.
- [10] W. Suprapto, R. Soenoko, A. Suprapto, F. Gapsari, The inhibition of 304SSin hydrochloric acid solution by cera alba extract, *Journal of Engineering*. Science and Technology, Vol. 12(8)pp 2078-2090, 2016.
- [11] Gapsari, F., Soenoko, R., Suprapto, A., Suprapto, W., Effect of Organics Corrosion Inhibitors on the Corrosion of 304SS in 3.5% NaCl, (2016) International Review of Mechanical Engineering (IREME), 10 (7), pp. 531-536. doi: https://doi.org/10.15866/ireme.v10i7.9732
- [12] F. Gapsari, R. Soenoko, A. Suprapto, W.Suprapto, Green Inhibitor For Api 5L X65 Steel In HCl 0.5 ARPN Journal of Engineering and Applied Science, Vol. 11, pp. 9524-9527, 2016.
- [13] F. Gapsari, R. Soenoko, A. Suprapto, W. Suprapto, Experimental study of the determination of E-pH Diagram for 304SS on a solution with the addition of bee wax propolis inhibitor, *Journal Material Environment Science*, Vol. 7, pp. 3148-3153, 2016.
- [14] F. Gapsari, K. A. Madurani, F. M. Simanjuntak, A. Andoko, H. Wijaya, F. Kurniawan, Corrosion Inhibition of Honeycomb Waste Extracts for 304 Stainless Steel in Sulfuric Acid Solution, *Materials*, Vol. 12 (13), 2019.
- [15] H.Gerengi, H. Goksu, P. Slepski, The Inhibition Effect of Mad Honey on Corrosion of 2007-type Aluminium Alloy in 3.5% Nacl Solution, Mat Res., Vol. 17, pp.255, 2014.
- [16] E. Stupni'sek-Lisac, A.L. Bo'zi'c, I. Cafuk, Low-toxicity copper comosion inhibitors, *Corrosion.*, Vol. 54, pp. 713-720, 1998.
- [17] M. I. Awad, Eco friendly corrosion inhibitors: inhibitive action of

Copyright © 2019 Praise Worthy Prize S.r.l. - All rights reserved

International Review on Modelling and Simulations, Vol. 12, N. 3

- quinine for corrosion of low carbon steel in 1MHCl, Journal of Applied Electrochemistry, Vol. 36, pp. 1163, 2006.
- [18] F. Zucchi and I. H. Omar, Plant extracts as corrosion inhibitors of mild steel in HCl solutions," *Surface Technology*, Vol. 24, pp. 391-399, 1985.
- [19] H. Wang, M. Gao, M. Guo, Y. Yang, R. Hu, A natural extract of tobacco rob as scaleand corrosion inhibitor in artificial seawater, *Desalination*, Vol.398, pp.198-207, 2016.
- [20] G. Chen, Z. Jingrui, M.Z., R. Zhou, Z. Meng, J. Zhang, Investigation of ginkgo biloba leaves extracts as corrosion and Oil field microorganism inhibitors, *Chemistry Central Journal*, Vol. 7(83), pp. 1-7, 2013.
- [21] S. H. K. Mayakrishnan Prabakaran, V. Hemapriya, M. Gopirman, Kim, I. Chung, Rhus verniciflua as a green corrosion inhibitor for mild steel in 1 M H₂SO₄, RSC Advances, Vol. 10 (62),pp. 57144-57153, 2016.

Authors' information

¹Mechanical Engineering Department, Brawijaya University, Indonesia.

²Mechanical Engineering Department, State University of Malang, Indonesia

³Mechanical Engineering Department, Merdeka University, Malang Indonesia.



Femiana Gapsari was born in Bima, Indonesia, on 4th of July 1982. She obtained her bachelor's deegre in material and metallurgy engineering Institut Teknlogi Sepuluh Nopember Subaya Indonesia. Her research is centered on Green Corrosion Inhibitors. In 2008 she recieved an offer to join Mechanical Engineering Department, Brawijaya University as lecturer.

She has published her worked in reputable journals indexed by scopus.



Hastono Wijaya was born in December 4, 1960. Since 1986, he has been a lecturer at mechanical engineering of Brawijaya University. Currently, he is the chief of laboratory of industrial metrology of mechanical engineering of brawijaya university. His research focuses on geometric characteristics of a product. He also has been working as an

engineer and consultant for some factories in Indonesia



Andoko is a Dean in the Faculty of Engineering at the State University of Malang since 2016. He completed his Ph.D. at Brawijaya University and his postgraduate study at Gajah Mada University. His research interests lie in the area of fatigue and fracture, materials engineering ranging from theory to design to implementation. He has collaborated actively

with researchers in several other disciplines of Mechanical and Materials science, particularly corrosion on problems at the pipeline system.



Agus Suprapto is a professor in failure analysis. He was born in Surabaya, Indonesia, on 7 of September 1958. He received the B.E. degree in mechanical engineering from the University of, Malang, Indonesia. The M.Sc and Ph.D. deegre in mechanical engineering from Institut Teknologi Bandung, Indonesia and Universiti Teknologi Malaysia, respetively. He has

published over 35 publications including, materials, energy conversion, construction, and manufacturs. He is Head of Institute of Research and Community Service Merdeka University, Indonesia.

The Performance of Bee Wax Propolis Inhibitor on the Ductile Cast Iron (DCI) in Saline and Acidic Environment

ORIGIN	ALITY REPORT			
	% ARITY INDEX	% INTERNET SOURCES	% PUBLICATIONS	9% STUDENT PAPERS
PRIMAF	RY SOURCES			
1	Submitte Student Paper	ed to Universita	s Dian Nuswar	ntoro 3%
2	Submitte Student Paper	ed to Universita	s Brawijaya	3%
3	Submitte Student Paper	ed to King Saud	University	1 %
4	Submitte Student Paper	ed to Polytechn	ic of Namibia	1 %
5	Submitte Student Paper	ed to University	of KwaZulu-Na	atal 1 %
Exclu	de quotes	Off	Exclude matches	Off

Exclude bibliography On